



Welcome to the life of the water.

Call us the dawn patrol. The lake lifers. The water fanatics. Just like you, we can't get enough of boating season. That's why, for over 60 years, we have been dedicated to helping people live their best life on the water. Every model we offer is designed to let you rule the day with comfort amenities, innovative features and superior quality. There's nothing like enjoying the water with the people you care about most. We are here to make those perfect memories last a lifetime.

IF THE WATER IS CALLING, WE ARE THE ANSWER.



All specifications are based on the latest product information at date of printing. Crest Marine LLC reserves the right to make specification and manufacturing changes at any time without notice or without responsibility for existing units. Crest Marine LLC assumes no responsibility for errors and/or omissions in this document.

2021 Collection

Designed around you, built by us.

Comfort, style and construction.

We get it. Your time on the water means everything and you have a lot of brands to choose from. So what sets Crest apart? Every model, every feature and every part of our build process is designed around you. With superior comfort, timeless style and the highest quality construction, we deliver a lasting and superior boating experience. That means more comfort, more features, more memories and more value.

Comfort

There's nothing like soaking up the day in lush comfort. Our seats are ergonomically designed with deeper seat bases, higher seat backs and superior foam for longer days doing what you love. Versatile layouts make it easy for everyone onboard to move around and enjoy the views.

Style

Just a pontoon? Think again. Across our entire lineup, every Crest makes a statement on the water. Across the entire manufacturing process, our vertical integration allows us to oversee every step to deliver best-in-quality boats. Powdercoated rails come standard and provide a timeless look that will last a lifetime. Plenty of features, color and accent options make it easy to make it yours.

Construction

Your best days on the water start with best-in-class materials. Thicker panels, cross members and nose cones deliver dependable performance season after season. High-quality tubes, stronger fence rails and the industry's best deck construction let you enjoy the water with confidence. Keep your interior pristine with Comfort Plus seating and PermaGuard vinyl. It's all built by us and backed by the best warranty in the industry.



Comfort, style and construction.

It all adds up to Crest quality.

every Crest model combines lush comfort, modern style and superior construction. It's time to find your perfect pontoon, layout and features. Your best days on the water are here, on a Crest.



Savannah

You have arrived.

Welcome to lavish comfort, elevated experience and unforgettable days on the water. The Savannah is the ultimate expression of style, luxury and performance.

Savannah Overview

With modern styling, luxurious features and elegant instrumentation, the Savannah takes your time on the water to the next level.

Image: Tom King/Boating Magazine



owder-coated Rails

Garmin MFD with Digital Switching

(2) Bow Coolers Integrated into Fiberglass Seat Bases

Standard Power Bimini Top Not available with arch

LED RGB Lighting
System



29" Captain's Chair with Flip-up Bolste



Elevated Captain's Quarters

STANDARD AUDIO SYSTEM

Klipsch Audio with Bongiovi DPS technology and Bluetooth connectivity



Klipsch Audio Marine Subwoofer



Klipsch Audio Marine Amplifier



Klipsch Audio Marine Speakers



DSP-tuned by Bongiovi Acoustics



Three-drawer
Storage Unit

Mid-ship
Entertainment Tabl

Bow Filler Cushion

Underdeck LED



Powder-coated Junio Beast Ski Tow Bar



Powder-coate Deck Trim



Ultra Luxury Cladded Arch with Klipsch Audio and RGB Lighting

a full list of features, visit stpontoonboats.com/boat-ies/savannah.

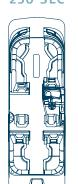


Savannah Specifications

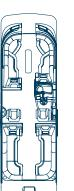
	250 CP3 (300 HP)			270 CP3 (400 HP)
Length (LOA)	25'4"	25'4"	27'4"	27'4"
Horsepower	300 HP	400 HP	300 HP	400 HP
Fuel Tank	52 gal 85 gal		52 gal	85 gal
Persons Capacity	15	13	17	15
Maximum Persons Weight	2,060 lbs	1,765 lbs	2,435 lbs	2,155 lbs
Maximum Persons, Motor & Gear Weight	2,870 lbs	2,790 lbs	3,275 lbs	3,180 lbs
Boat Weight	4,119 lbs	4,426 lbs	4,319 lbs	4,672 lbs

For a full list of specifications, visit crestpontoonboats.com/boat-series/savannah. Not all color combinations may be available. Colors shown are for representative purposes only. See your Crest dealer for details.

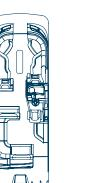
250 SLC



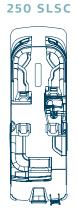
270 SLC



250 SLS



250 SLRC



PRIMARY PANEL COLORS



Steel







Steel

Black

Metallic

ACCENT PANEL COLORS

Navy









COLOR PLACEMENT

Shown: Black Metallic and Steel

Accent

panel

color

Stainless

insert

steel mesh

Main

color

panel

12 ULTRA LUXURY FAMILY | SAVANNAH

Continental NX

Defy expectation.

Fueled by innovation, the Continental NX has it all: the ride of a luxury sport cruiser, the spacious comfort of a pontoon and the superior craftsmanship you expect from Crest.

Continental NX Overview

Innovative features like the full walk-through windshield and optional twin-engine power package elevate your experience to the next level.



Full-size Integrated Windshield

Powder-coated Rail

(2) Bow Coolers
Integrated into
Fiberglass Seat Bases

29" Captain's Chair with Flip-up Bolster

Full Aft Enclosure

LED RGB Lighting
System



Garmin MFD with Digital Switching



Dual Deluxe Fiberglass Helms

STANDARD AUDIO SYSTEM

Klipsch Audio with Bongiovi DPS technology and Bluetooth connectivity



Klipsch Audio Marine Subwoofer



Klipsch Audio Marine Amplifier



Klipsch Audio Marine Speakers



DSP-tuned by Bongiovi Acoustics



Mid-ship
Entertainment Table

Powder-coated Junio Beast Ski Tow Bar

Bow Filler



Underdeck LED



Powder-coated Deck Trim



Three-drawe Storage Unit

a full list of features, visit stpontoonboats.com/boaties/continental-nx.



Continental NX Floor Plans



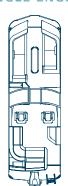
Continental NX Specifications

	270 CP3 (300 HP)	270 CP3 (400 HP)	270 TWIN
Length (LOA)	27'4"	27'4"	28'2"
Horsepower	300 HP	400 HP	800 HP
Fuel Tank	52 gal	85 gal	120 gal
Persons Capacity	18	15	8
Maximum Persons Weight	2,495 lbs	2,165 lbs	1,175 lbs
Maximum Persons, Motor & Gear Weight	3,235 lbs	3,190 lbs	3,305 lbs
Boat Weight	4,469 lbs	4,637 lbs	4,944 lbs

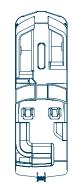
For a full list of specifications, visit crestpontoonboats.com/boat-series/continental.

Not all color combinations may be available. Colors shown are for representative purposes only. See your Crest dealer for details.

270 SLS (SINGLE ENGINE)




270 SLS (TWIN ENGINE)



PRIMARY PANEL COLORS



White Caribou Metallic Metallic

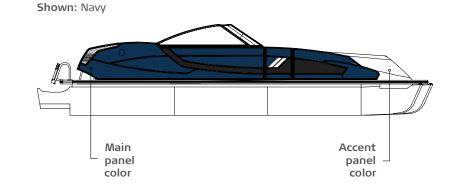


ACCENT PANEL COLORS





COLOR PLACEMENT



Continental

Embrace luxury.

Anything but ordinary, the Continental brings the highest level of quality and craftsmanship for a superior boating experience.

Continental Overview

The Continental delivers the sleek styling of a sports cruiser with the comfort of a pontoon. Enjoy innovative features like the walk-through platform and industry-firs integrated windshield.

Continental Standard Features

Dual Deluxe Fiberglass Premium Helms

29" Captain's Chair with Flip-up Bolster

Garmin MFD with Digital Switching

(2) Bow Coolers Integrated into Fiberglass Seat Bases

Full Aft Enclosure



LED RGB Lighting System



Full-size Integrated

STANDARD AUDIO SYSTEM

Klipsch Audio with Bongiovi DPS technology and Bluetooth connectivity









Klipsch Audio Marine Subwoofer Klipsch Audio Marine Amplifier

Amplifier Klipsch

Klipsch Audio Marine Speakers

DSP-tuned by Bongiovi Acoustics

Continental Optional Features



Mid-ship
Entertainment Table

Powder-coated Junio Beast Ski Tow Bar

Underdeck LED



Bow Filler Cushion




Powder-coated Deck Trim



Three-drawe Storage Unit

a full list of features, visit tpontoonboats.com/boates/continental.



Continental Specifications

	250 CP3 (300 HP)	250 CP3 (400 HP)
Length (LOA)	25'4"	25'4"
Horsepower	300 HP	400 HP
Fuel Tank	52 gal	85 gal
Persons Capacity	15	13
Maximum Persons Weight	2,125 lbs	1,785 lbs
Maximum Persons, Motor & Gear Weight	2,865 lbs	2,810 lbs
Boat Weight	4,145 lbs	4,347 lbs

For a full list of specifications, visit crestpontoonboats.com/boat-series/continental.

Not all color combinations may be available. Colors shown are for representative purposes only. See your Crest dealer for details.

ACCENT PANEL COLORS

250 SLC





PRIMARY PANEL COLORS

Metallic




Metallic

Caribou

Metallic







COLOR PLACEMENT

Shown: Caribou Metallic

Stainless Stainless steel mesh panel steel mesh insert color insert

Caribbean Platinum

Make today extraordinary.

We brought together modern flooring, multiple upholstery textures and exceptional standard features to create the Caribbean Platinum. Built for season after season of amazing comfort and quality days.

Caribbean Platinum Overview

With distinct and timeless styling, the Caribbean Platinum is sure to be everyone's perfect getaway. Dial in your dream boat with a wide variety of colors and flooring options.



Powder-coated Rails and Bimini

Two-tone Custom Aluminum Billet




imrad GO7



(2) Bow Coolers Integrated into Fiberglass Seat Bases



29" Captain's Chair with Flip-up Bolster



Additional Bow Bimini

Three-drawer Storage Unit

Bow Filler



Cladded Arch with Gas Assist



Powder-coated Junio Beast Ski Tow Bar

For a full list of features, vi crestpontoonboats.com/bo series/caribbean-platinum.

STANDARD AUDIO SYSTEM

Fusion Audio System with Bluetooth audio for a quality on-water entertainment experience



Fusion RA-70 Head Unit with Bluetooth Audio

(4) 6.5" RGB Fusion Speakers

PREMIUM AUDIO SYSTEM

Boost your Fusion Audio System with premium upgrades to enhance your time on the water








Fusion 500-watt Amplifier

(6) 6.5" RGB Fusion Speakers

10" Subwoofer with RGB Lighting

28 CARIBBEAN FAMILY | CARIBBEAN PLATINUM 29



Caribbean Platinum Specifications

	230 CP3	250 CP3	250 CP3 (400 HP)		
Length (LOA)	24'6"	25'4"	25'4"		
Horsepower	300 HP	300 HP 300 HP			
Fuel Tank	52 gal	52 gal	85 gal		
Persons Capacity	13	15	13		
Maximum Persons Weight	1,815 lbs	2,075 lbs	1,765 lbs		
Maximum Persons, Motor & Gear Weight	2,625 lbs	2,750 lbs	2,790 lbs		
Boat Weight	3,719 lbs	4,319 lbs	4,426 lbs		

For a full list of specifications, visit crestpontoonboats.com/boat-series/caribbean-platinum. Not all color combinations may be available. Colors shown are for representative purposes only. See your Crest dealer for details.

ACCENT PANEL COLORS

White

Metallic

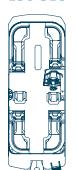
Cabernet

Metallic

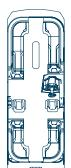
Caribou

Metallic

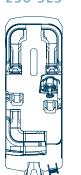
230 SLC



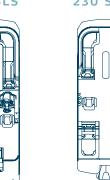
250 SLC



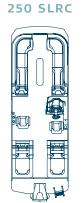
230 SLS



250 SLS



230 SLRC



PRIMARY PANEL COLORS



Cabernet Navy Metallic

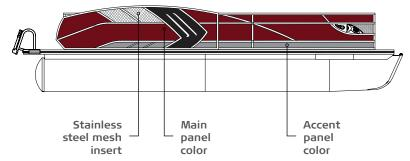
Steel



Steel

COLOR PLACEMENT

Shown: Cabernet Metallic and Steel



30 CARIBBEAN FAMILY | CARIBBEAN PLATINUM 2021 COLLECTION 31

Caribbean RS

Feel the rush.

Geared up for those long summer days, the Caribbean RS is built to be a memory maker. Enjoy ultimate comfort onboard or crank it up with your choice of watersports.

Caribbean RS Overview

Sporty and spacious, the Caribbean RS can be equipped with a fully integrated wakeboard arch. Enjoy full-speed thrills or kick back and relax in your favorite spot.



29" Captain's Chair with Flip-up Bolster

Two-tone Custom
Aluminum Billet



imrad GO7



(2) Bow Coolers
Integrated into
Fiberglass Seat Base



Powder-coated
Rails and Bimin



Additional Bow Bimini

Mid-ship
Entertainment Tabl

Bow Filler Cushion

Ultimate Wakeboard
Package



Powder-coated Juni
Beast Ski Tow Bar

For a full list of features, viscrestpontoonboats.com/boaseries/caribbean-rs.

STANDARD AUDIO SYSTEM

Fusion Audio System with Bluetooth audio for a quality on-water entertainment experience





Fusion RA-70 Head Unit with Bluetooth Audio

(4) 6.5" RGB Fusion Speakers

PREMIUM AUDIO SYSTEM

Boost your Fusion Audio System with premium upgrades to enhance your time on the water







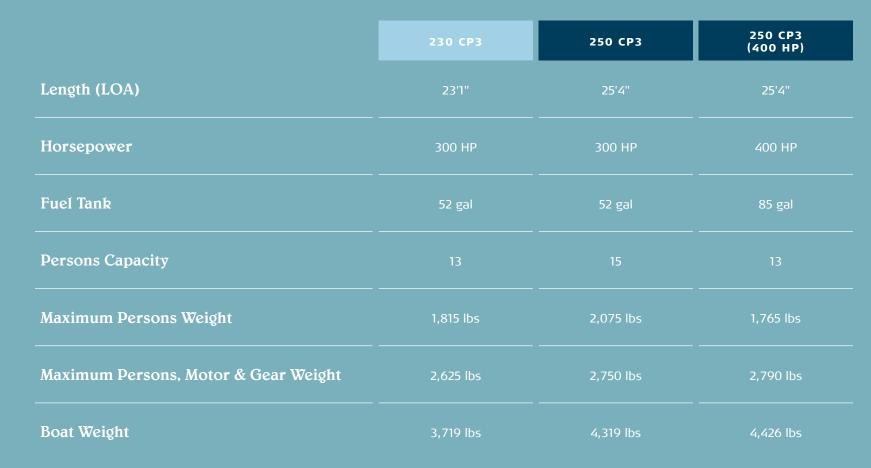
Fusion 500-watt Amplifier

(6) 6.5" RGB Fusion Speakers

10" Subwoofer with RGB Lighting

34 CARIBBEAN FAMILY | CARIBBEAN RS

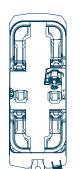




For a full list of specifications, visit crestpontoonboats.com/boat-series/caribbean-rs.
Not all color combinations may be available. Colors shown are for representative purposes only. See your Crest dealer for details.

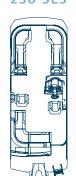


230 SLC

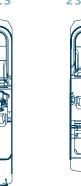


250 SLC

230 SLS



250 SLS



230 SLRC



Metallic Metallic

PRIMARY PANEL COLORS

Out

ACCENT PANEL COLORS



Pacific

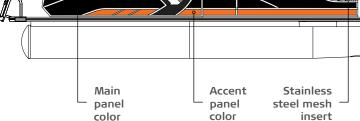




Orange

COLOR PLACEMENT

Shown: Black Metallic and Firecracker Orange



36 CARIBBEAN FAMILY | CARIBBEAN RS 2021 COLLECTION 37 Caribbean LX

Endless ways to enjoy.

More flexibility, more features and more fun: The Caribbean LX brings it all together, so you can create memories with friends and family all season long.

Caribbean LX Overview

With a unique silhouette and handcrafted quality, the Caribbean LX offers an exciting escape. Enjoy your drink of choice with built-in coolers or slide headfirst into your favorite swimming spot. On the Caribbean LX, the day is yours.



Powder-coated Rails and Bimini

29" Captain's Chair with Flip-up Bolster



Soft Touch Upholstery



(2) Bow Coolers Integrated into Fiberglass Seat Bas



Simrad GO7



Additional Bow Bimini

Three-drawer Storage Unit

Bow Filler Cushion

Garmin Strvker 4



Powder-coated Junio
Beast Ski Tow Bar



Mid-ship
Entertainment Tabl

For a full list of features, vi crestpontoonboats.com/bo series/caribbean-lx.

STANDARD AUDIO SYSTEM

Fusion Audio System with Bluetooth audio for a quality on-water entertainment experience





Fusion RA-70 Head Unit with Bluetooth Audio

(4) 6.5" RGB Fusion Speakers

PREMIUM AUDIO SYSTEM

Boost your Fusion Audio System with premium upgrades to enhance your time on the water







Fusion 500-watt Amplifier

(6) 6.5" RGB Fusion Speakers

10" Subwoofer with RGB Lighting

40 CARIBBEAN FAMILY | CARIBBEAN LX



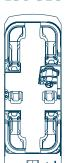
Caribbean LX Specifications

	230 STD	230 CP3	250 STD	250 CP3	250 CP3 (400 HP)	250 USD CP3
Length (LOA)	24'6"	24'6"	25'4"	25'4"	25'4"	25'4"
Horsepower	115 HP	300 HP	115 HP	300 HP	400 HP	250 HP
Fuel Tank	 28 gal	52 gal	 28 gal	52 gal	85 gal	52 gal
Persons Capacity	10	13	12	15	13	13
Maximum Persons Weight	1,460 lbs	1,815 lbs	1,650 lbs	2,075 lbs	1,765 lbs	1,900 lbs
Maximum Persons, Motor & Gear Weight	2,070 lbs	2,625 lbs	2,270 lbs	2,750 lbs	2,790 lbs	2,710 lbs
Boat Weight	2,862 lbs	3,719 lbs	3,286 lbs	4,319 lbs	4,426 lbs	4,710 lbs

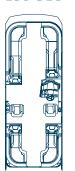
For a full list of specifications, visit crestpontoonboats.com/boat-series/caribbean-lx.

Not all color combinations may be available. Colors shown are for representative purposes only. See your Crest dealer for details.

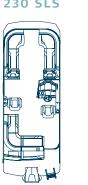
230 SLC



250 SLC



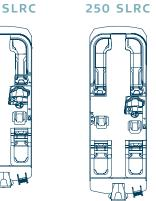
230 SLS



250 SLS




230 SLRC



250 L-USD



PRIMARY PANEL COLORS



Steel Cabernet Navy Metallic

ACCENT PANEL COLORS



Black White Caribou Metallic Metallic Metallic

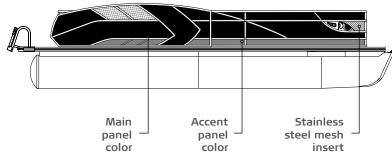


Steel Metallic

Cabernet

COLOR PLACEMENT

Shown: Black Metallic and Steel



42 CARIBBEAN FAMILY | CARIBBEAN LX 2021 COLLECTION 43 Classic Platinum

Versatility and performance.

Designed around those perfect days on the water, the Classic Platinum gives you limitless possibilities to captain your best life. Soak in the memories onboard or turn up the thrills behind the boat with your choice of activity.

Classic Platinum Overview

Whatever your best day on the water looks like, the Classic Platinum can handle the rest. Experience unmatched quality and options that perfectly fit your lifestyle.

Classic Platinum Standard Features



Powder-coated Rails and Bimini



Elevated Helm



29" Captain's Chair



Soft Touch Upholstery



Additional Bow Bimini

Garmin Stryker

Bow Filler Cushion



Mid-ship
Entertainment Table



Powder-coated Junio
Beast Sbi Tow Bar

For a full list of features, vi crestpontoonboats.com/bo series/classic-platinum.

STANDARD AUDIO SYSTEM

Fusion Audio System with Bluetooth audio for a quality on-water entertainment experience



Fusion RA-55 Head Unit with Bluetooth Audio

(4) 6.5" RGB Fusion Speakers

PREMIUM AUDIO SYSTEM

Boost your Fusion Audio System with premium upgrades to enhance your time on the water







Fusion-link App, USB/AUX



10" Subwoofer with RGB Lighting

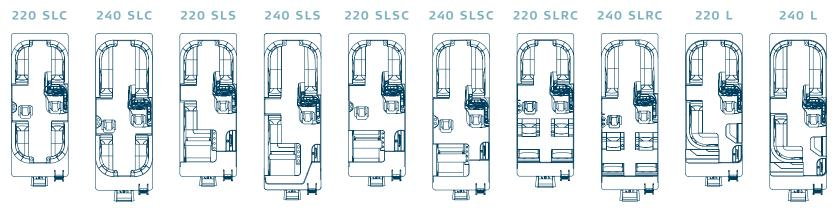
46 CLASSIC FAMILY | CLASSIC PLATINUM 2021 COLLECTION 47



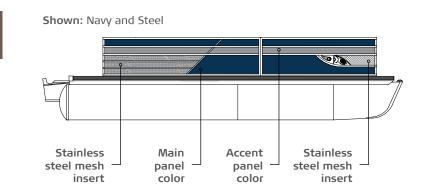
Classic Platinum Specifications

	220 STD	220 CPT	220 CPT DLX	240 STD	240 CPT	240 CPT DLX
Length (LOA)	23'4"	23'4"	23'4"	25'4"	25'4"	25'4"
Horsepower	115 HP	150 HP	250 HP	115 HP	150 HP	250 HP
Fuel Tank	 28 gal	48 gal	48 gal	 28 gal	48 gal	48 gal
Persons Capacity	11	13	13	14	15	15
Maximum Persons Weight	1,550 lbs	1,815 lbs	1,815 lbs	1,610 lbs	2,110 lbs	2,110 lbs
Maximum Persons, Motor & Gear Weight	2,255 lbs	2,595 lbs	2,595 lbs	2,270 lbs	2,807 lbs	2,807 lbs
Boat Weight	2,458 lbs	3,251 lbs	3,251 lbs	3,298 lbs	3,398 lbs	3,398 lbs

For a full list of specifications, visit crestpontoonboats.com/boat-series/classic-platinum.
Not all color combinations may be available. Colors shown are for representative purposes only. See your Crest dealer for details.







COLOR PLACEMENT

48 CLASSIC FAMILY | CLASSIC PLATINUM 2021 COLLECTION 49

Classic DLX

The timeless choice for generations.

Since 1957, the Classic DLX has combined Crest craftsmanship with unrivaled value. Turn your perfect day on the water into memories that last a lifetime with the Classic DLX.

Classic DLX Overview

No matter how you hit the water, the Classic DLX has layout options and features to fit your needs. So cruise, relax and crank the music — we'll handle the rest.



Tilt Wheel

Mooring Cover



Powder-coated Rails and Bimini



26" Mid-back Recline



Soft Touch Upholstery



Additional Bow Bimini

Mid-ship
Entertainment Table



Garmin Stryker 4



Powder-coated Junion
Beast Ski Tow Bar

For a full list of features, viscrestpontoonboats.com/boaseries/classic-dlx.

STANDARD AUDIO SYSTEM

Fusion Audio System with Bluetooth audio for a quality on-water entertainment experience



Fusion RA-55 Head Unit with Bluetooth Audio

(4) 6.5" RGB Fusion Speakers

PREMIUM AUDIO SYSTEM

Boost your Fusion Audio System with premium upgrades to enhance your time on the water







Fusion-link App, USB/AUX



10" Subwoofer with RGB Lighting



(6) 6.5" RGB Fusion Speakers

52 CLASSIC FAMILY | CLASSIC DLX 2021 COLLECTION 53



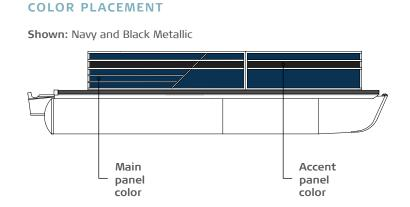


	200 STD	200 CPT	220 STD	220 CPT	220 CPT DLX	240 STD	240 CPT	240 CPT DLX
Length (LOA)	21'4"	21'4"	23'4"	23'4"	23'4"	25'4"	25'4"	25'4"
Horsepower	115 HP	150 HP	115 HP	150 HP	250 HP	115 HP	150 HP	250 HP
Fuel Tank	28 gal	48 gal	28 gal	48 gal	48 gal	28 gal	48 gal	48 gal
Persons Capacity	10	12	11	13	13	14	15	15
Maximum Persons Weight	1,410 lbs	1,690 lbs	1,550 lbs	1,815 lbs	1,815 lbs	1,610 lbs	2,110 lbs	2,110 lbs
Maximum Persons, Motor & Gear Weight	2,050 lbs	2,350 lbs	2,255 lbs	2,595 lbs	2,595 lbs	2,270 lbs	2,807 lbs	2,807 lbs
Boat Weight	2,272 lbs	2,975 lbs	2,458 lbs	3,251 lbs	3,251 lbs	3,298 lbs	3,398 lbs	3,398 lbs

For a full list of specifications, visit crestpontoonboats.com/boat-series/classic-dlx.
Not all color combinations may be available. Colors shown are for representative purposes only. See your Crest dealer for details.

200 SLC 220 SLC 240 SLC 220 SLS 240 SLS 220 SLSC 240 SLSC 220 SLRC 240 SLRC 200 L





54 CLASSIC FAMILY | CLASSIC DLX

Classic LX

Where classic memories are made.

Start your Crest journey with a boat that's simply amazing. The Classic LX combines craftsmanship, technology and durability to let you enjoy the water with confidence.

Classic LX Overview

With its straightforward design, best-in-class seating and a deluxe Bluetooth audio system, the Classic LX redefines value and comfort. Take your experience to the next level with countless configurations, upgrades and styling options.









Full Seagrass Flooring



Powder-coated Rails



Mid-ship
Entertainment Table

Additional Bow Bimin



Three-drawer Storage Unit



Powder-coated Junio Beast Ski Tow Bar



Docking Lig

For a full list of features, v crestpontoonboats.com/bo series/classic-lx.

STANDARD AUDIO SYSTEM

Fusion Audio System with Bluetooth audio for a quality on-water entertainment experience



Fusion RA-55 Head Unit with Bluetooth Audio



(4) Blue LED Speakers

PREMIUM AUDIO SYSTEM

Boost your Fusion Audio System with premium upgrades to enhance your time on the water



Fusion 400-watt Amplifier



Fusion-link App, USB/AUX



10" Subwoofer with RGB Lighting (available on 22' and 24' models)



(6) 6.5" RGB Fusion Speakers

58 CLASSIC FAMILY | CLASSIC LX 2021 COLLECTION 59



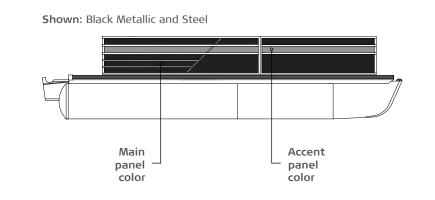
Classic LX Specifications

	200 STD	200 CPT	220 STD	220 CPT	220 CPT DLX	240 STD	240 CPT	240 CPT DLX
Length (LOA)	21'4"	21'4"	23'4"	23'4"	23'4"	25'4"	25'4"	25'4"
Horsepower	115 HP	150 HP	115 HP	150 HP	250 HP	115 HP	150 HP	250 HP
Fuel Tank	28 gal	48 gal	28 gal	48 gal	48 gal	28 gal	48 gal	48 gal
Persons Capacity	10	12	11	13	13	14	15	15
Maximum Persons Weight	1,410 lbs	1,690 lbs	1,550 lbs	1,815 lbs	1,815 lbs	1,610 lbs	2,110 lbs	2,110 lbs
Maximum Persons, Motor & Gear Weight	2,050 lbs	2,350 lbs	2,255 lbs	2,595 lbs	2,595 lbs	2,270 lbs	2,807 lbs	2,807 lbs
Boat Weight	2,272 lbs	2,975 lbs	2,458 lbs	3,251 lbs	3,251 lbs	3,298 lbs	3,398 lbs	3,398 lbs

For a full list of specifications, visit crestpontoonboats.com/boat-series/classic-lx.
Not all color combinations may be available. Colors shown are for representative purposes only. See your Crest dealer for details.

200 SLC 220 SLC 240 SLC 220 SLS 240 SLS 220 SLSC 240 SLSC 220 SLRC 240 SLRC 200 L 220 L 240 L





COLOR PLACEMENT

60 CLASSIC FAMILY | CLASSIC LX



Powder-coated Rails

Mooring Cover




Telescoping 4-step Stainless Steel Ladder



Built-in Livewel



Fishing Rod Holders



Additional Bow Bimin

Mid-ship
Entertainment Tabl

Garmin Stryker

Docking Lights



Three-drawe Storage Unit

For a full list of features, viscrestpontoonboats.com/boseries/classic-lx-fish.

STANDARD AUDIO SYSTEM

Fusion Audio System with Bluetooth audio for a quality on-water entertainment experience





Fusion RA-55 Head Unit with Bluetooth Audio

(4) 6.5" RGB Fusion Speakers

PREMIUM AUDIO SYSTEM

Boost your Fusion Audio System with premium upgrades to enhance your time on the water







Fusion 500-watt Amplifier

(6) 6.5" RGB Fusion Speakers

10" Subwoofer with RGB Lighting

62 CLASSIC FAMILY | CLASSIC LX FISH 2021 COLLECTION 63



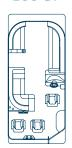
Classic LX Fish Specifications

	200 STD	200 CPT	220 STD	220 CPT	220 CPT DLX
Length (LOA)	21'4"	21'4"	23'4"	23'4"	23'4"
Horsepower	115 HP	150 HP	115 HP	150 HP	250 HP
Fuel Tank	28 gal	48 gal	28 gal	48 gal	48 gal
Persons Capacity	10	12	11	13	13
Maximum Persons Weight	1,410 lbs	1,690 lbs	1,510 lbs	1,815 lbs	1,815 lbs
Maximum Persons, Motor & Gear Weight	1,990 lbs	2,350 lbs	2,170 lbs	2,595 lbs	2,595 lbs
Boat Weight	2,272 lbs	2,640 lbs	2,932 lbs	2,855 lbs	2,855 lbs

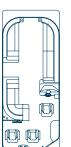
For a full list of specifications, visit crestpontoonboats.com/boat-series/classic-lx-fish.

Not all color combinations may be available. Colors shown are for representative purposes only. See your Crest dealer for details.

200 SF



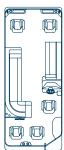
220 SF



200 C4



220 C4



PRIMARY PANEL COLORS

White

Metallic

Metallic

Cabernet Navy



Black

Steel

Metallic

Caribou

Metallic







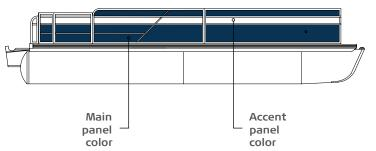
ACCENT PANEL COLORS



Caribou Steel Metallic

COLOR PLACEMENT

Shown: Navy and White Metallic



64 CLASSIC FAMILY | CLASSIC LX FISH 2021 COLLECTION 65

Additional Features

Tube, helm, seating and flooring options.

Personalize your pontoon.

Our superior tube design allows for clean-water flow to the prop, which greatly increases ride quality, speed, handling and performance. Four unique tube options let you find the perfect choice for your on-water needs. Keep the customization going with helm, seating and flooring upgrades.

Tubes

CPT PERFORMANCE

CP3 PERFORMANCE

CP3 NX PERFORMANCE

FEATURES

- · Large 25" diameter tubes
- 4 chambers for added strength, durability, flotation and safety
- Exclusive extruded 5/8" keel
- 0.100" thick aluminum 48" nose cone on all outside tubes
- 0.125" thick aluminum end caps
- 26-gallon fuel tank
- 20" transom height

FEATURES

- · Two 25" diameter outside tubes with lifting strakes and a third 25" diameter center tube with 2 performance lifting strakes
- · 4 chambers for added strength, durability, flotation and safety
- Exclusive extruded 5/8" keel
- 0.100" thick aluminum 48" nose cone on all outside tubes
- 0.125" thick aluminum end caps
- · Aluminum underskin
- · Ski tow bar
- Includes SeaStar Hydraulic steering
- Nonintegrated transom
- 48-gallon fuel tank
- 20" transom height
- · Upgrade to in-floor ski storage
- on Classic DLX and Classic Platinum only

FEATURES

- Two 25" diameter outside tubes with lifting strakes and a third 26" diameter center tube with 2 performance lifting strakes
- · 4 chambers for added strength, durability, flotation and safety
- Exclusive extruded 5/8" keel
- 0.100" thick aluminum 48" nose cone
- 0.125" thick aluminum end caps
- · Aluminum underskin
- Ski tow bar
- Optional SeaStar Optimus EPS
- Integrated transom
- 83-gallon fuel tank
- In-floor ski storage standard on Caribbean Platinum, Continental and Savannah; optional on

Caribbean LX and Caribbean RS

• 20" transom height

FEATURES

- 26" diameter tubes with dual performance lifting strakes on all tubes
- · 4 chambers for added strength, durability, flotation and safety
- Exclusive extruded 5/8" keel
- 0.100" thick aluminum 48" nose cone
- 0.125" thick aluminum end caps
- Aluminum underskin
- · Ski tow bar
- Optional SeaStar Optimus EPS
- Integrated transom
- · Standard in-floor ski storage
- 145-gallon fuel tank
- 25" transom height on twin engine

STANDARD

Classic LX, Classic LX Fish, Classic DLX, Classic Platinum, Caribbean LX

OPTIONAL

Classic LX, Classic LX Fish, Classic DLX, Classic Platinum

STANDARD

Caribbean RS, Caribbean Platinum, Continental, Savannah

OPTIONAL


Caribbean LX

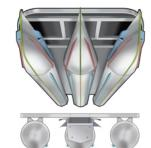
STANDARD


Continental NX (Single and Twin)


Upper Spray Shield Transom Spray Deflector Lower Spray Shield In-floor Ski Storage Front Nose Cone Protector Lifting Strakes

5/8" Solid Keel











Helm and Seating Options

Helm Stand and Steering Wheel

Standard Helm Chair

Available in tan or gray for all

Available in tan or gray for all















26" Mid-back







23" Mid-back

Helm Chair



26" Mid-back

Recliner Helm Chair

23" Mid-back

Helm Chair



available

Recliner Helm Chair

26" Mid-back



29" High-back Recliner Helm Chair

Recliner Helm Chair

No upgrade

Crest Marine LLC reserves the right to make specification and manufacturing changes at any time without notice and without responsibility for existing units.

FLOORING OPTIONS

Only the Best Under Your Feet

No matter which flooring option you choose, you can be sure it meets Crest's unyielding standards for quality, style and longevity. Consult your Crest dealer for flooring options available for each model.



Basic Polyvinyl Tan



Basic Polyvinyl Gray



Blended Tweed

SeaGrass Gray Blended Tweed



CARIBBEAN LX

29" High-back

Recliner Helm Chair

29" King-wide

Helm Chair

SeaGrass Premium Blended Tan



CARIBBEAN RS

29" High-back

Recliner Helm Chair

No upgrade

available

SeaGrass Premium

Blended Tweed



CARIBBEAN

PLATINUM

29" High-back

Recliner Helm Chair

29" King-wide

Helm Chair

Deluxe Polyvinyl Cabin Life



Deluxe Polyvinyl Rustic Weathered Gray

CONTINENTAL NX SAVANNAH



CONTINENTAL

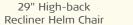
Recliner Helm Chair

No upgrade

available







No upgrade

available



29" High-back Recliner Helm Chair



29" King-wide Helm Chair

OUR WARRANTIES

Because of our confidence in our materials, our method and our suppliers, Crest offers our customers the following warranties on structure and components for all our pontoon boats:

- 5-year bow-to-stern warranty
- Limited lifetime structural warranty
- Limited lifetime hull warranty

Not only do these warranties provide you with valuable peace of mind, they're also benefits for the resale value of your Crest pontoon.

68 ADDITIONAL FEATURES

LIVE THE LIFE OF THE WATER.

2710 South M-52 P.O. Box 190 Owosso, MI 48867 989.725.5188

CRESTPONTOONBOATS.COM