
2020 COLLECTION





YOU FEEL IT DEEP WITHIN YOUR SOUL.

It's the water calling out to you, beckoning you home. Whether it's the smallest lake or the largest ocean, water is what defines us, sustains us, makes us who we are. Crest Marine has answered that call since 1957. We grew up on the waterways of Michigan — building, innovating and perfecting our designs to bring you unmatched style, comfort and luxury, and the fastest pontoons on the water. We answer the call by designing, engineering and building from scratch virtually every component that goes into our boats — from precision machining to welding, to the handstitched upholstery and our fiberglass helm stands we craft one at a time. Whether it's the stillness of a quiet lake or the possibilities of a giant ocean, the water is calling. So, let's get out there and answer the call together.



THE CREST 2020 COLLECTION

DESIGNED FOR LUXURY, COMFORT AND YOUR LIFESTYLE

It's clear that no other pontoon boat company can compare with Crest. We believe there are more than a few reasons for that, specifically the six pillars that drive our entire organization: structural superiority, innovation, style, comfort, precision and performance. Our commitment to these pillars ensures that, as a Crest pontoon owner, you'll experience a great sense of pride and boating enjoyment for years to come.



Ultra Luxury Family

Savannah 6

Continental NX 12

Continental 18

Caribbean Family

24 Caribbean Platinum

30 Caribbean RS

36 Caribbean LX






Classic Family

Classic Platinum 42

Classic DLX 48

Classic LX 54

Classic LX Fish 60










With the Savannah's modern design, the closer you look, the more impressed you'll be. From careful, precise stitching to elegant instrumentation, no detail has been overlooked. Because that's what it takes to ensure that all your expectations are exceeded.





STANDARD AUDIO SYSTEM








AMP FUSION SIGNATURE SERIES SPEAKERS



BLUE LED SIGNATURE SERIES SUBWOOFER

SAVANNAH OPTIONAL FEATURES





- **1.** Powder-coated Junior Beast aluminum ski tow bar
- 2. Under-deck LED lighting (blue)
- **3.** Powder-coated deck trim w/ stainless steel insert
- **4.** Midship 3-drawer storage unit
- **5.** Additional movable cup holders (2)











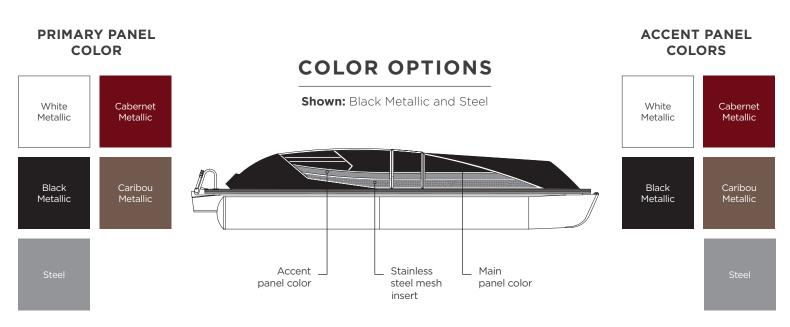
SAVANNAH FLOOR PLANS

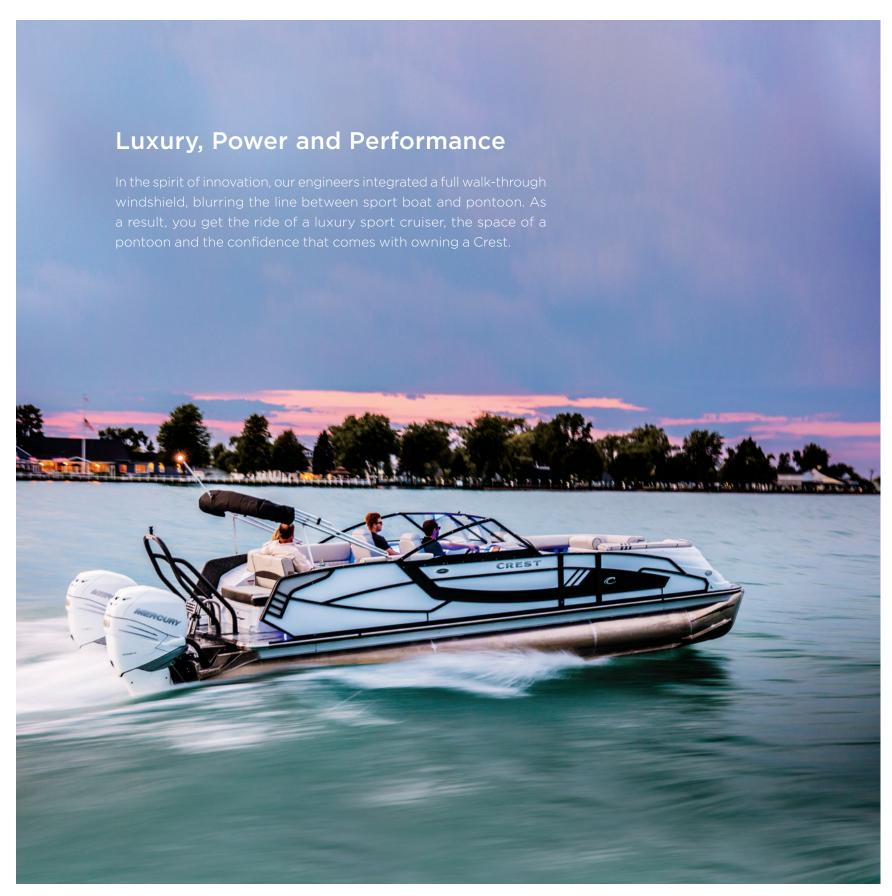




SPECIFICATIONS 250 Length Overall 26'6" Deck 25' 8'6" Beam Pontoon Diameter 25"/26"/25" Max hp - CP3 Performance (Electronic Power Steering - EPS)400 hp Capacity — CP3 Performance (lbs./Passengers) 2,719/13 Weight w/o Engine (Approximate lbs.) 3,593 lbs. Fuel Capacity (CP3) 85 gal

For a full list of specifications and features, visit crestpontoonboats.com/boat-series/savannah/






CONTINENTAL NX





The Continental NX is a pontoon, but it feels like so much more. By combining the innovation of a full walk-through windshield with an optional twin-engine power plant that hits speeds of more than 60 mph, we've taken the pontoon to a whole new level.





STANDARD AUDIO SYSTEM







AMP

FUSION SIGNATURE

SERIES SPEAKERS





BLUE LED SIGNATURE SERIES SUBWOOFER


CONTINENTAL NX OPTIONAL FEATURES



- **1.** Powder-coated deck trim w/ stainless steel insert
- 2. Under-deck LED lighting (blue)
- **3.** Powder-coated Junior Beast aluminum ski tow bar
- **4.** Midship 3-drawer storage unit
- **5.** Additional movable cup holders (2)





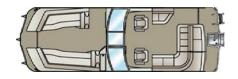




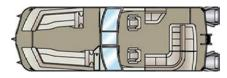


CONTINENTAL NX FLOOR PLANS

270 SLS (SINGLE ENGINE)



270 SLS (TWIN ENGINES)



SPECIFICATIONS	270 NX SINGLE	270 NX TWIN
Length Overall	28′9″	29'2"
Deck	26'8"	26'8"
Beam	8'6"	8'6"
Pontoon Diameter	26"/26"/26"	26"/26"/26"
Max hp — CP3 Performance (Electronic Power Steering — EPS)	400 hp	800 hp
Capacity — CP3 Performance (lbs./Passengers)	2,725/14	3,110/8
Weight w/o Engine (Approximate lbs.)	4,936 lbs.	5,117 lbs.
Fuel Capacity (CP3)	85 gal	120 gal

For a full list of specifications and features, visit crestpontoonboats.com/boat-series/continental/



Note: Not all color combinations may be available. Colors shown are for representative purposes only. See your Crest dealer for details.



CONTINENTAL








The first pontoon to have an integrated windshield, we designed the Continental with a walk-through feature to allow easy access to the entire platform. It's why the Continental feels more like a luxury sport cruiser than a traditional pontoon — and why you'll love owning one.





STANDARD AUDIO SYSTEM



FUSION RS-670 HEAD UNIT



AMP



FUSION SIGNATURE SERIES SPEAKERS



BLUE LED SIGNATURE SERIES SUBWOOFER


CONTINENTAL OPTIONAL FEATURES





- **1.** Powder-coated Junior Beast aluminum ski tow bar
- 2. Powder-coated deck trim w/ stainless steel insert
- 3. Under-deck LED lighting (blue)
- **4.** Bow filler seat
- **5.** Midship 3-drawer storage unit
- **6.** Additional movable cup holders (2)











CONTINENTAL FLOOR PLANS

250 SLS



SPECIFICATIONS 250 SLS Length Overall 26'6" Deck 25'1" 8'6" Beam Pontoon Diameter 25"/26"/25" Max hp − CP3 Performance (Electronic Power Steering − EPS) 400 hp Capacity — CP3 Performance (lbs./Passengers) 2,725/12 Weight w/o Engine (Approximate lbs.) 4,145 lbs. Fuel Capacity (CP3) 85 gal

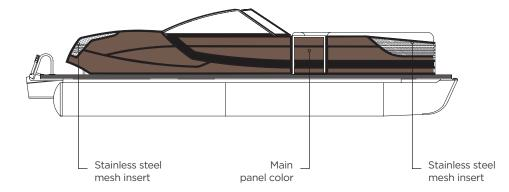
For a full list of specifications and features, visit crestpontoonboats.com/boat-series/continental/

PRIMARY PANEL COLOR



COLOR OPTIONS

Shown: Caribou Metallic





CARIBBEAN PLATINUM







Caribbean's styling leaves a lasting impression with multiple upholstery textures, a rich color palette and a generous selection of flooring options. Performance and style combine to deliver an unforgettable experience.

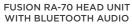


■ CARIBBEAN PLATINUM STANDARD FEATURES



STANDARD AUDIO SYSTEM









4 RGB SPEAKERS

CARIBBEAN PLATINUM OPTIONAL FEATURES







- **1.** Powder-coated Junior Beast aluminum ski tow bar
- 2. Powder-coated deck trim w/ stainless steel insert
- 3. Under-deck LED lighting (blue)
- **4.** Midship 3-drawer storage unit
- **5.** Premium audio additional features: (1) 500-watt amplifier, (6) 6.5" Fusion speakers and (1) 10" subwoofer with RGB lighting
- **6.** Aluminum-cladded arch with gas assist











CARIBBEAN PLATINUM FLOOR PLANS





230 SLRC



230 SLS



250 SLC



250 SLRC

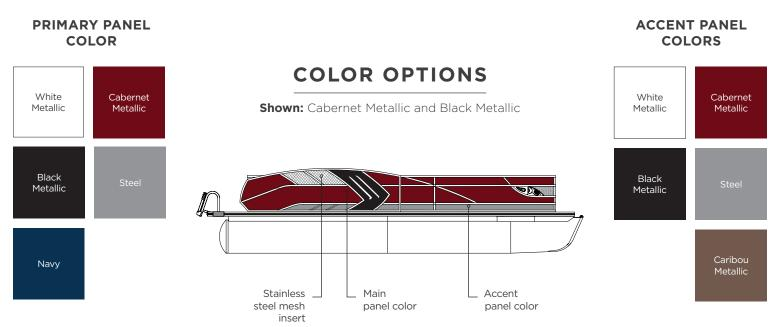


250 SLS



SPECIFICATIONS	230 MODELS	250 MODELS
Length Overall	24'6"	26'6"
Deck	23'1"	25'1"
Beam	8'6"	8'6"
Pontoon Diameter	25"/26"/25"	25"/26"/25"
Max hp — CP3 Performance (Electronic Power Steering — EPS)	400 hp	400 hp
Capacity — CP3 Performance (lbs./Passengers)	1,810/10	2,745/12
Weight w/o Engine (Approximate lbs.)	4,114 lbs.	4,455 lbs.
Fuel Capacity (CP3)	85 gal	85 gal

For a full list of specifications and features, visit crestpontoon boats. com/boat-series/caribbean-platinum/



The Complete Experience

We designed the Caribbean RS to deliver the complete on-the-water experience. Loaded with amenities to allow for maximum comfort and relaxation, the Caribbean RS is also equipped to take it up a notch so you can enjoy your favorite watersports.



CARIBBEAN RS








What's your thing? Wakeboarding? Waterskiing? No matter how you like to get an adrenaline rush, the Caribbean RS has what you need, thanks to its fully integrated wakeboard arch. Or, if you prefer to take it easy, there's always plenty of room to spread out, get comfortable and relax.



■ CARIBBEAN RS STANDARD FEATURES 3 Deluxe fiberglass sport edition helm and Simrad Go7 2 Crest Comfort Collection®, rally sport edition upholstery Crest handcrafted, FRPconstructed furniture Powder-coated rails with custom fiberglass backlit nameplate 4 Two built-in coolers (up to Deluxe polyvinyl four depending on layout) flooring (5) 6

STANDARD AUDIO SYSTEM








4 RGB SPEAKERS

CARIBBEAN RS OPTIONAL FEATURES






- **1.** Powder-coated Junior Beast aluminum ski tow bar
- 2. Powder-coated deck trim w/ stainless steel insert
- 3. Under-deck LED lighting (blue)
- 4. Midship 3-drawer storage unit
- **5.** Premium audio additional features: (1) 500-watt amplifier, (6) 6.5" Fusion speakers, (2) can speakers w/ tower and (1) 10" subwoofer with RGB lighting
- **6.** Optional wakeboard package with towable tower and can speakers













CARIBBEAN RS FLOOR PLANS













SPECIFICATIONS	230 MODELS	250 MODELS
Length Overall	24'6"	26'6"
Deck	23'1"	25'1"
Beam	8'6"	8'6"
Pontoon Diameter	25"/26"/25"	25"/26"/25"
Max hp — CP3 Performance (Electronic Power Steering — EPS)	400 hp	400 hp
Capacity — CP3 Performance (lbs./Passengers)	1,810/10	2,745/12
Weight w/o Engine (Approximate lbs.)	4,114 lbs.	4,455 lbs.
Fuel Capacity (CP3)	85 gal	85 gal

For a full list of specifications and features, visit crestpontoonboats.com/boat-series/caribbean-rs/

insert

PRIMARY PANEL ACCENT PANEL COLOR COLORS COLOR OPTIONS Firecracker Orange Stone Gray White Black **Shown:** Black Metallic and Firecracker Orange Metallic Metallic Pacific Blue Blackout Main Stainless _ Accent panel color panel color steel mesh



CARIBBEAN LX



The perfect place to find comfort and escape, the Caribbean LX features a unique silhouette and unparalleled quality and style. When you see the distinct, handcrafted design of this boat, you'll know you'll be riding in style.





STANDARD AUDIO SYSTEM







4 RGB SPEAKERS

CARIBBEAN LX OPTIONAL FEATURES




- **1.** Powder-coated deck trim w/ stainless steel insert
- 2. Upgrade to 29" king-wide helm chair
- **3.** Custom aluminum billet instrument and switch panel
- **4.** Midship 3-drawer storage unit
- **5.** Premium audio additional features: (1) 500-watt amplifier, (6) 6.5" Fusion speakers and (1) 10" subwoofer with RGB lighting










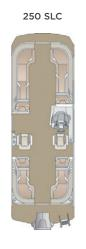



CARIBBEAN LX FLOOR PLANS










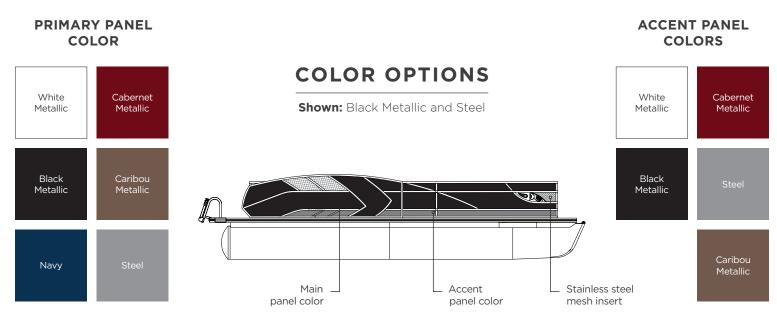






SPECIFICATIONS	230 MODELS	250 MODELS	250 L-USD
Length Overall (STD/CP3)	23'8"/24'6"	25'8"/26'6"	26'6"
Deck	23'1"	25′1″	25'1"
Beam	8'6"	8'6"	8'6"
Pontoon Diameter (STD) Pontoon Diameter (CP3)	25" Round	25" Round	25" Round
	25"/26"/25"	25"/26"/25"	25"/26"/25"
Max hp (STD)	150 hp	150 hp	N/A
Max hp (CP3)	400 hp	400 hp	400 hp
Capacity (lbs./Passengers) (STD) Capacity (lbs./Passengers) (CP3)	2,070/10	2,270/11	N/A
	1,810/10	2,745/12	2,800/11
Weight (Approx. lbs.) w/o Engine (STD) Weight (Approx. lbs.) w/o Engine (CP3)	2,993 lbs.	3,286 lbs.	N/A
	4,114 lbs.	4,455 lbs.	4,710 lbs.
Fuel Capacity (STD) Fuel Capacity (CP3)	28 gal	28 gal	N/A
	85 gal	85 gal	85 gal

For a full list of specifications and features, visit crestpontoonboats.com/boat-series/caribbean-lx/





CLASSIC PLATINUM








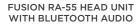
Simply put, the Classic Platinum is one of the best values on the water. We built the Classic Platinum to the same high standards as our top-of-the-line pontoons at a price that's right for your budget.





STANDARD AUDIO SYSTEM







4 RGB SPEAKERS

CLASSIC PLATINUM OPTIONAL FEATURES








- 1. Midship 3-drawer storage unit
- 2. Powder-coated deck trim w/ black rubber or stainless steel insert
- **3.** Powder-coated Junior Beast aluminum ski tow bar
- 4. Under-deck LED lighting (blue)
- **5.** GPS Lowrance Hook 5 Speedo Fish Finder
- 6. Deluxe polyvinyl flooring
- 7. Premium audio additional features: Fusion-Link app, USB/AUX, (1) 400-watt 2-channel amplifier and (1) 10" subwoofer with RGB lighting













CLASSIC PLATINUM FLOOR PLANS





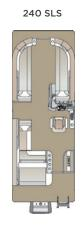












SPECIFICATIONS	220 MODELS	240 MODELS
Length Overall	23'4"	25′4″
Deck	22'2"	23'2"
Beam	8'6"	8'6"
Pontoon Diameter	25" Round	25" Round
Max hp (STD or Hydraulic Steering) Max hp (CPT)	150 hp 250 hp	150 hp 250 hp
Capacity (lbs./Passengers) (STD) Capacity (lbs./Passengers) (CPT)	2,255/11 2,595/12	2,500/14 2,807/15
Weight (Approx. lbs.) w/o Engine (STD) Weight (Approx. lbs.) w/o Engine (CPT)	2,458 lbs. 2,857 lbs.	2,528 lbs. 3,231 lbs.
Fuel Capacity (STD) Fuel Capacity (CPT)	28 gal 48 gal	28 gal 48 gal

For a full list of specifications and features, visit crestpontoonboats.com/boat-series/classic-platinum/

PRIMARY PANEL ACCENT PANEL COLORS COLORS COLOR OPTIONS White Cabernet Black Caribou Metallic Metallic Shown: Navy and Steel Metallic Metallic Black Caribou White Metallic Metallic Metallic LIMITED EDITION (LE) **PANEL COLORS** Stainless steel Main __ Accent _ Stainless __ mesh insert panel color steel mesh panel color Lagoon Blue Navy insert

Note: Not all color combinations may be available. Colors shown are for representative purposes only. See your Crest dealer for details.



CLASSIC DLX







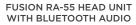
Take the whole family for a cruise out on the water or find the perfect spot to turn up the volume on the audio system and enjoy a cold drink. However you enjoy spending the day, you'll enjoy it even more on a Classic DLX.



CLASSIC DLX STANDARD FEATURES 3 Telescoping 4-step stainless steel ladder 2 **Exclusive Crest Comfort** Collection furniture with soft-touch upholstery 1 Crest handcrafted, APP-constructed furniture Powder-coated rails 4 SeaGrass flooring Deluxe fiberglass helm 6 (5)

STANDARD AUDIO SYSTEM









4 RGB SPEAKERS

CLASSIC DLX OPTIONAL FEATURES




- 1. Powder-coated bimini frame
- 2. Flooring deluxe polyvinyl
- **3.** GPS Lowrance Hook 5 Speedo Fish Finder
- 4. Midship entertainment table
- **5.** Premium audio Fusion-Link app, USB/AUX, (1) 400-watt 2-channel amplifier, (4) 6.5" Fusion speakers and (1) 10" subwoofer with RGB lighting
- 6. Built-in port bow cooler














CLASSIC DLX FLOOR PLANS



SPECIFICATIONS	200 MODELS	220 MODELS	240 MODELS
Length Overall	21'4"	23'4"	25'4"
Deck	20'6"	22'2"	23'2"
Beam	8'6"	8'6"	8'6"
Pontoon Diameter	25" Round	25" Round	25" Round
Max hp (STD or Hydraulic Steering) Max hp (CPT)	115/150 hp 150 hp	150 hp 250 hp	150 hp 250 hp
Capacity lbs./Passengers (STD) Capacity lbs./Passengers (CPT)	2,050/10 2,350/11	2,255/11 2,595/12	2,500/14 2,807/15
Weight (Approx. lbs.) w/o Engine (STD) Weight (Approx. lbs.) w/o Engine (CPT)	2,272 lbs. 2,975 lbs.	2,458 lbs. 2,857 lbs.	2,528 lbs. 3,231 lbs.
Fuel Capacity (STD) Fuel Capacity (CPT)	28 gal 48 gal	28 gal 48 gal	28 gal 48 gal

For a full list of specifications and features, visit crestpontoonboats.com/boat-series/classic-dlx/

PRIMARY PANEL ACCENT PANEL COLORS COLORS COLOR OPTIONS Caribou Metallic White Cabernet Black Metallic Metallic **Shown:** Navy and Black Metallic Black Caribou White Metallic Metallic LIMITED EDITION (LE) Navy **PANEL COLORS** Main Accent panel color panel color Lagoon Blue

Note: Not all color combinations may be available. Colors shown are for representative purposes only. See your Crest dealer for details.



CLASSIC LX








The Classic LX is proof that superior engineering and design can transform simple into something sublime. From the bow to the stern, the Classic LX is built with a high standard of excellence — making it top in its class. Plenty of configurations and styling options only add to its desirability.





STANDARD AUDIO SYSTEM







4 BLUE LED SPEAKERS

CLASSIC LX OPTIONAL FEATURES





- **1.** Powder-coated Junior Beast aluminum ski tow bar
- 2. Flooring SeaGrass or deluxe polyvinyl
- 3. Additional bow bimini top
- **4.** Midship 3-drawer storage unit
- **5.** Premium audio Fusion-Link app, USB/AUX, (1) 400-watt 2-channel amplifier, (4) 6.5" Fusion speakers, (1) 10" subwoofer with RGB lighting (upgrade available only on 22' and 24' models)
- **6.** Docking lights fence-mounted






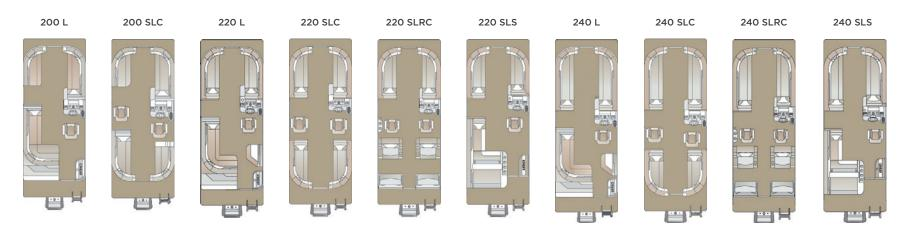








CLASSIC LX FLOOR PLANS



SPECIFICATIONS	200 MODELS	220 MODELS	240 MODELS
Length Overall	21'4"	23'4"	25'4"
Deck	20'6"	22'2"	23'2"
Beam	8'6"	8'6"	8'6"
Pontoon Diameter	25" Round	25" Round	25" Round
Max hp (STD or Hydraulic Steering) Max hp (CPT)	115/150 hp 150 hp	150 hp 250 hp	150 hp 250 hp
Capacity (lbs./Passengers) (STD) Capacity (lbs./Passengers) (CPT)	2,050/10 2,350/11	2,255/11 2,595/12	2,500/14 2,807/15
Weight (Approx. lbs.) w/o Engine (STD) Weight (Approx. lbs.) w/o Engine (CPT)	2,272 lbs. 2,975 lbs.	2,458 lbs. 2,857 lbs.	2,528 lbs. 3,231 lbs.
Fuel Capacity (STD) Fuel Capacity (CPT)	28 gal 48 gal	28 gal 48 gal	28 gal 48 gal

For a full list of specifications and features, visit crestpontoonboats.com/boat-series/classic-lx/

PRIMARY PANEL ACCENT PANEL COLORS COLORS COLOR OPTIONS White Cabernet White Caribou **Shown:** Black Metallic and Steel Metallic Metallic Metallic Caribou Metallic Black Black Metallic Metallic Main panel L Accent color panel color Navy

Note: Not all color combinations may be available. Colors shown are for representative purposes only. See your Crest dealer for details.



STANDARD AUDIO SYSTEM




FUSION RA-55 HEAD UNIT WITH BLUETOOTH AUDIO



FUSION SIGNATURE SERIES SPEAKERS

CLASSIC LX FISH OPTIONAL FEATURES



- **1.** Ski tow bar turbo swing
- 2. Flooring SeaGrass or deluxe polyvinyl
- **3.** GPS Lowrance Hook 5 Speedo Fish Finder
- **4.** Midship 3-drawer storage unit
- **5.** Docking lights fence-mounted











CLASSIC LX FISH FLOOR PLANS









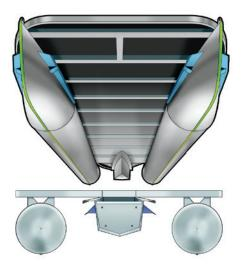
SPECIFICATIONS	200 MODELS	220 MODELS
Length Overall	21'4"	23'4"
Deck	19'2"	21'2"
Beam	8'6"	8'6"
Pontoon Diameter	25" Round	25" Round
Max hp (STD or Hydraulic Steering) Max hp (CPT)	115 hp 150 hp	150 hp 250 hp
Capacity (lbs./Passengers) (STD) Capacity (lbs./Passengers) (CPT)	1,990/10 2,440/12	2,170/11 2,285/12
Weight (Approx. lbs.) w/o Engine (STD) Weight (Approx. lbs.) w/o Engine (CPT)	2,272 lbs. 2,640 lbs.	2,372 lbs. 2,732 lbs.
Fuel Capacity (STD) Fuel Capacity (CPT)	28 gal 48 gal	28 gal 48 gal

 $For a full \ list of specifications and features, visit crestpontoon boats. com/boat-series/classic-lx-fish/$

PRIMARY PANEL ACCENT PANEL COLORS COLORS COLOR OPTIONS White Cabernet White Caribou Metallic Metallic Shown: Navy and White Metallic Caribou Metallic Black Black Metallic Metallic Main panel L Accent color panel color Navy

Note: Not all color combinations may be available. Colors shown are for representative purposes only. See your Crest dealer for details.

TUBES



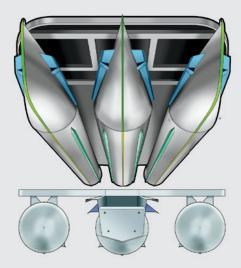
STANDARD 2-TUBE

- Large 25" diameter tubes
- 4 chambers for added strength, durability, flotation and safety
- Exclusive extruded 5/8" keel
- 0.100" thick aluminum 48" nose cone on all outside tubes
- 0.125" thick aluminum end caps
- 26-gallon fuel tank
- 20" transom height

Standard on:

CLASSIC LX, CLASSIC LX FISH, CLASSIC DLX, CLASSIC PLATINUM, CARIBBEAN LX





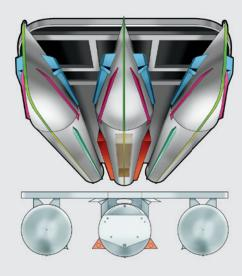
CPT PERFORMANCE

- Two 25" diameter outside tubes with lifting strakes, and a third 25" diameter center tube with 2 performance lifting strakes
- 4 chambers for added strength, durability, flotation and safety
- Exclusive extruded 5/8" keel
- 0.100" thick aluminum 48" nose cone on all outside tubes
- 0.125" thick aluminum end caps
- Aluminum underskin
- Ski tow bar
- Includes SeaStar Hydraulic steering
- Non-integrated transom
- 48-gallon fuel tank
- 20" transom height
- Upgrade to in-floor ski storage on Classic DLX and Classic Platinum only

Optional on:

CLASSIC LX, CLASSIC LX FISH, CLASSIC DLX, CLASSIC PLATINUM





CP3 PERFORMANCE

- Two 25" diameter outside tubes with lifting strakes, and a third 26" diameter center tube with 2 performance lifting strakes
- 4 chambers for added strength, durability, flotation and safety
- Exclusive extruded 5/8" keel
- 0.100" thick aluminum 48" nose cone
- 0.125" thick aluminum end caps
- Aluminum underskin
- Ski tow bar
- Includes SeaStar Optimus EPS
- Integrated transom
- 83-gallon fuel tank
- In-floor ski storage standard on Caribbean Platinum, Continental and Savannah; optional on Caribbean LX and Caribbean RS
- 20" transom height

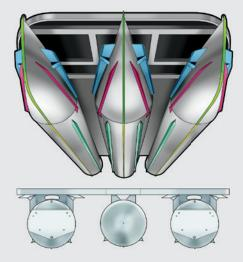
Standard on:

CARIBBEAN RS, CARIBBEAN PLATINUM, CONTINENTAL, SAVANNAH

Optional on:

CARIBBEAN LX





CP3 NX PERFORMANCE

- 26" diameter tubes with dual performance lifting strakes on all tubes
- 4 chambers for added strength, durability, flotation and safety
- Exclusive extruded 5/8" keel
- 0.100" thick aluminum 48" nose cone
- 0.125" thick aluminum end caps
- Aluminum underskin
- Ski tow bar
- Includes SeaStar Optimus EPS
- Integrated transom
- Standard in-floor ski storage
- 145-gallon fuel tank
- 25" transom height on twin engine

Standard on:

CONTINENTAL NX (SINGLE AND TWIN)



Competitors use a partial-length "cheater" or "sport" center tube. This inferior tube creates underdeck water turbulence and cavitation, which greatly reduces ride quality, speed and performance.

COMPETITOR

Crest CPT features a full-length center tube. This tube allows for clean-water flow to the prop, which greatly increases ride quality, speed, handling and performance.





After hundreds of hours of testing different tube shapes, transom heights and chassis configurations, our nautical engineers have created the new and improved CP3 hull.

- 25" outer tubes, coupled with a larger and lower 26" center tube, act like a "vee hull" for unmatched ride quality and performance.
- Best-in-class top speed, handling and allaround performance.
- SeaStar Optimus Electronic Power Steering as standard equipment — precise, effortless steering with zero torque.

UPPER SPRAY SHIELD

LOWER SPRAY SHIELD

FRONT NOSE CONE PROTECTOR

5/8" SOLID KEEL

LIFTING STRAKES

TRANSOM SPRAY DEFLECTOR

IN-FLOOR SKI STORAGE

Crest Marine LLC reserves the right to make specification and manufacturing changes at any time without notice and without responsibility for existing units. Crest Marine LLC assumes no responsibility for errors or omissions in this document.

HULL

DESIGN BENEFITS

HELM AND SEATING OPTIONS

HELM STAND AND STEERING WHEEL



CLASSIC LX FISH



CLASSIC LX



CLASSIC DLX



STANDARD HELM CHAIR

Available in tan or gray for all listed below: helm seats/upgrades









UPGRADED HELM CHAIR

Crest Marine LLC reserves the right to make specification and manufacturing changes at any time without notice and without responsibility for existing units. Crest Marine LLC assumes no responsibility for errors or omissions in this document.







NO UPGRADE AVAILABLE


FLOORING OPTIONS

Only the Best Under Your Feet

No matter which flooring option you choose, you can be sure it meets Crest's unyielding standards for quality, style and longevity. Consult your Crest dealer for flooring options available for each model.




Basic Polyvinyl Tan



Basic Polyvinyl Gray



SeaGrass Tan Blended Tweed

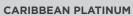


SeaGrass Gray Blended Tweed

CARIBBEAN LX



CARIBBEAN RS



CONTINENTAL

CONTINENTAL NX

SAVANNAH



























NO UPGRADE AVAILABLE



NO UPGRADE AVAILABLE

NO UPGRADE AVAILABLE





Deluxe Polyvinyl Teak and Holly



Deluxe Polyvinyl Rustic Weathered Gray



Deluxe Polyvinyl Cabin Life



Deluxe Polyvinyl Slate



Deluxe Polyvinyl White Marble



Deluxe Polyvinyl Sandstone

CREATING THE CREST COMFORT COLLECTION

For more than six decades, Crest has been known for its classic styles and premium materials. Simply put, no one has been crafting pontoons longer or better than we have. In addition to more than 180 years of furniture craftsmanship experience, we bring you best-in-class comfort, strength, storage, function and style, along with an unwavering dedication to quality. Whether your Crest pontoon has our exclusive APP-constructed furniture (on Classic models) or our FRP construction (on Caribbean, Continental and Savannah models), the Crest Comfort Collection is second to none.


SUPERIOR COMFORT

We use only the highest-quality Marine-grade materials in our upholstery and pair them with the industry's best Marine-grade foam pack to deliver you unmatched seating comfort. Featuring deep seating cushions and tall, luxurious back rests with lumbar support, our stylish and ergonomic design provides best-in-class comfort.











SUPERIOR STRENGTH

At Crest, we never settle for unsightly, mass-produced and cheap plastic furniture. Instead, the Crest Comfort Collection uses AlumaPermaPanel (APP)-constructed and fiberglass reinforced plastic (FRP)-constructed furniture for their superior durability, style, comfort and elegance.

SUPERIOR STORAGE


One of the benefits of engineering and designing our own custom furniture is that we're able to maximize the amount of storage space on our pontoon boats and offer unique and exclusive storage options to our customers, including:

- 38% more storage space with our APP furniture than rotocast plastic pontoon furniture.
- 27% more storage space with our FRP furniture than rotocast plastic pontoon furniture.
- Exclusive pass-thru storage to allow large items to be stowed away.
- "Open air" to reduce the chance of mildew buildup and damage to items in storage.
- Built-in coolers.
- Recessed drink holders with a phone charger.











SUPERIOR MATERIALS

We use advanced drafting software to create our furniture patterns. CNC routers cut each piece of material so they fit together like a puzzle. Strong, custom-designed and engineered hinges allow for effortless access to storage, and high-density foam precisely placed within the seat bases ensures that they will not sag over time. And our exclusive, Marine-grade vinyl with overstuffed, plush foam cushions and soft, supple leather-like touch vinyl are durable and stain-resistant.

CREST QUALITY AND CRAFTSMANSHIP



Tougher Fence Rails

Crest fence rails are powder-coated with a durable hammer-textured finish. We use heavy-duty polymer and UV-protected, marine-grade powder. We construct the rails using the strongest extruded aluminum in the industry (1.25"). Every panel insert is full height with 90-degree mitered gates.



Durable Deck Construction

The Crest deck is constructed using 3/4", 7-ply marine-grade material, bonded with marine-grade adhesion, then sanded to a smooth finish. The deck is through-bolted and screwed to the chassis. Exclusive marine-grade polyvinyl or luxury-woven vinyl is then adhered to the deck.



Superior Helm Stands

Each Crest helm stand is made of strong fiberglass -reinforced plastic (FRP) and is ergonomically designed and engineered to meet the needs of today's boater. FRP is 77% stronger than the blow-molded plastic helms that are commonly found on pontoon boats.



Custom-Built Furniture

All Crest furniture is designed, handcrafted and engineered by our dedicated Crest team in our furniture, upholstery and sewing facility. We use superior marine-grade vinyl, plush marine-grade foam and the highest-quality construction materials for best-inclass comfort, strength and storage space.







Stronger Chassis

Each Crest chassis features the thickest gauge aluminum cross members on the market (0.250" or 0.190" thick) for the strongest, smoothest, driest and most comfortable ride possible.

Crest Heritage

Crest Marine has excelled in manufacturing pontoons since 1957. Our commitment to quality and excellence, combined with the dedication and expertise of our employees, is what allows us to create pontoons designed for luxury, comfort and your lifestyle.

High-Quality Tubes



OUR WARRANTIES

Because of our confidence in our materials, our methods and our suppliers, Crest offers our customers the following warranties on structure and components for all our pontoons:

- 5-year bow-to-stern warranty
- Limited lifetime structural warranty
- Limited lifetime hull warranty

Not only will these provide you with valuable peace of mind, they can also be benefits for the resale value of your Crest pontoon.

facebook.com/CrestPontoonBoats/



instagram.com/crestpontoonboats/



youtube.com/crestmarinellc

All specifications are based on the latest product information at date of printing. Crest Marine LLC reserves the right to make specification and manufacturing changes at any time without notice or without responsibility for existing units. Crest Marine LLC assumes no responsibility for errors and omissions in this document.

Member of

A division of





