

THE CREST COLLECTION

2017



CELEBRATING

CELEBRATING 60 YEARS

To us, nothing rivals the feeling of moving across the water on pontoons.

There's an ease and comfort about it that you cannot experience on any other kind of boat, no matter how expensive. We have spent the past 60 years continually improving upon that experience, innovating in all aspects of the Crest Collection from performance to styling to luxury enhancements.

At the core of Crest, our Company, our People, our Brand as well as our Heart and Soul are our Six Pillars of Excellence.

These Six Pillars guide us, inspire us, drive us and keep us out ahead of the pack. Whether it's Structural Superiority and Innovation, or our Timeless Style, Comfort, Precision and Performance, each model we craft is designed and manufactured with these Six Pillars in mind.

In fact, the men and women at Crest don't think of our jobs as building pontoons. No, we believe that we are continually reinventing them.

WE TAKE NOTHING FOR GRANTED – YOU SHOULDN'T EITHER.





THE CREST COLLECTION

2017



Recognized by Pontoon & Deck Boat Magazine two years in a row as "Best in Luxury Class." Crest consistently delivers the best value proposition at every price point to ensure years of pleasurable boating experiences.

SAVANNAH	6 - 11
CONTINENTAL NX	12 - 15
CONTINENTAL	16 - 21
CARIBBEAN	22 - 27
CLASSIC	28 - 33
CALIBER	34 - 39
CREST III	40 - 45
CREST II	46 - 51
CREST 1 / FISH	52 - 59





AFTER 60 YEARS,

WE'RE STILL THE FASTEST GROWING.

No other pontoon boat company can keep up with Crest.

We believe there are more than a few reasons for this.

Six of them, to be precise. Because every pontoon

we manufacture is conceived and built according to
the six pillars of excellence – Structural Superiority,
Innovation, Style, Comfort, Precision and Performance –
we don't take any of the shortcuts that our competitors do.

YOU CAN SEE AND EXPERIENCE THE DIFFERENCE THAT IT MAKES THE FIRST TIME YOU SET FOOT ON A CREST.





Our top of the line *Savannah* is a stylishly advanced, premiere watercraft. Built from the most advanced components and materials, *Savannah's* style blends eye-opening design with heartwarming luxury.

It's our ultimate expression of innovation.











Savannah 250 SLR2

Savannah's standard and optional features compare to luxury sport cruisers and runabout day cruisers.

SAVANNAH

Every detail has been thoughtfully considered to provide an experience on the water like no other. *Savannah* combines the performance of a luxury sport cruiser with the lush, laid back style of a pontoon, complete with all of the creature comforts you desire.







SAVANNAH FEATURES






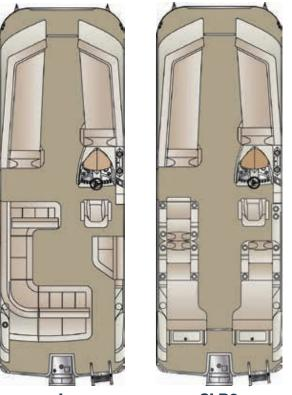












— SAVANNAH — COLOR PALETTE







Platinum

eel Gra

Platinum-Platinum



Platinum-Steel

Plotinu

- Platin Grapi

FLOOR PLAN AND DIMENSIONS

250

Length Overall	26' 6"
Beam	8' 6"
ube Diameter-	25"/26"/25"
Max HP - CP3	400
Max Capacity 3 Pontoons	2,647/13
/eight (approx)	3,959

2

10



CONTINENTAL NX FEATURES








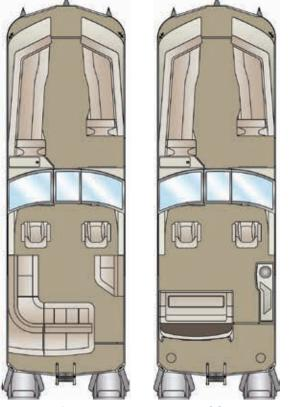












CONTINENTAL NX COLOR PALETTE





Platinum





Graphite

Navy

Length Overall	28'
----------------	-----

26"/26"/26"

400/800

2,531/17

4,107












CONTINENTAL

The high level of quality and craftsmanship you have come to expect from Crest is everywhere exhibited in *Continental* in order to provide you with a superior experience every time you ride.








CONTINENTAL FEATURES



















- CONTINENTAL - COLOR PALETTE





Platinum





Graphite

Navy

26' 6	Length Overall
8' 6'	Beam

25"/26"/25"

400

2,531/17

3,959











CARIBBEAN


Caribbean projects an eye-catching silhouette. Inside, the styling continues to impress with multiple textures of upholstery, a rich color palette and a generous selection of flooring options. Performance and style combine in Carribean to deliver an unforgettable experience.







CARIBBEAN FEATURES









CARIBBEAN —COLOR PALETTE



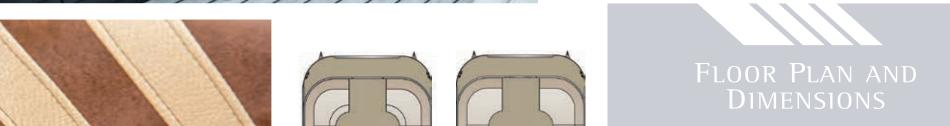












250				
26' 6"	Length Overall			
8' 6"	Beam			
25"/26"/2	Tube Diameter			
400	Max HP - CP3			
2,256/1	Max Capacity	0 0	0 0	
3,653	Weight (approx) without Engine			











CLASSIC

Classic has a timeless style that's complemented by a variety of family friendly features, including custom seat designs and plenty of other fun-seeker's options. A day on the water, a lifetime of memories.







CLASSIC FEATURES





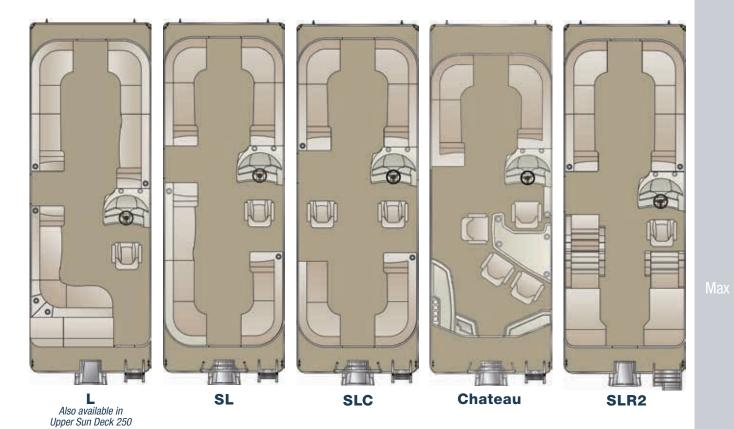












— CLASSIC — COLOR PALETTE



Platinum-Graphite





Platinum-Cabernet





Platinum-White Metallic

	DIMENSIONS Upper				
	DIMEN	SIUNS	Upper		
	230	250	Sun Deck		
Length Overall	23' 6"	25' 6"	25' 6"		
Beam	8' 6"	8' 6"	8' 6"		
Pontoon Diameter	25"	25"	25"		
HP - Standard/CP2+ Max HP - CP3	115/150 400	115/150 400	N/A 400		
Max Capacity <i>3 Pontoons</i>	2,596/13	2,953/15	2,826/14		
Weight (approx) without Engine	2,455	2,626	2,626		











CALIBER

Caliber was designed to deliver the complete experience on the water. The comfort and amenities to allow for complete relaxation, plus the ability to take it up a notch and indulge in your favorite watersports.







CALIBER FEATURES





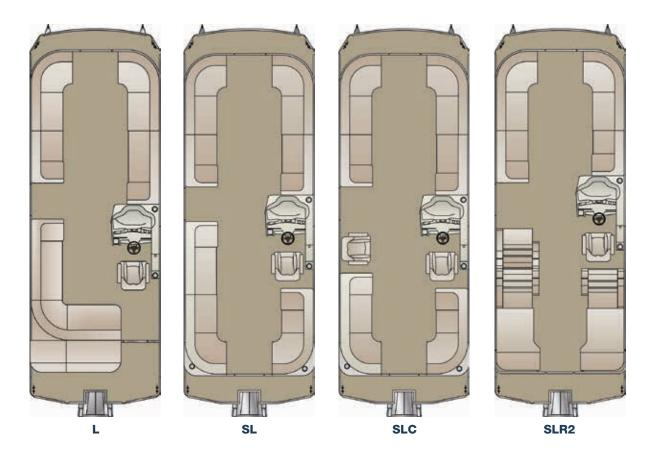












— CALIBER —— COLOR PALETTE







Graphite-Pacific Blue

Graphite-Mantis Green

Graphite-Stone Gray


	230	250
Length Overall	23' 10"	26' 6"
Beam	8' 6"	8' 6"
Tube Diameter- 2 Pontoons Tube Diameter- 3 Pontoons	25" 25"/26"/25"	25" 25"/26"/25
Max HP - Max HP - CP3	115/150 400	115/150 400
Max Capacity - 2 Pontoons 3 Pontoons	1,551/11 1,692/12	1,887/13 2,296/17
Weight (approx) without Engine	2,455	2,626













CREST III

You can design the interior to fit your lifestyle. Whether you enjoy a relaxing day on the water or the thrill of watersports, Crest III can be tailored to deliver the experience you seek.

Either way, every model is a masterpiece.






CREST III FEATURES













COLOR PALETTE









Platinum













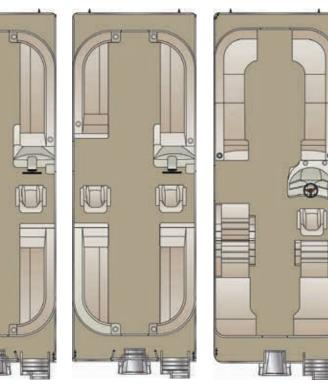












	230	250
Length Overall	23' 8"	25' 8"
Beam	8' 6"	8' 6"
Tube Diameter	25"	25"
Max HP - Standard/CP2+ Max HP - CPT Max HP - CP3	115/150 250 400	115/150 250 400
ax Capacity - 2 Pontoons 3 Pontoons	1,692/12 1,992/14	1,974/15 2,367/16
Weight (approx) without Engine	2,025	2,558











CREST II

Crest II features the same structural integrity and premium engineering of our most luxurious models. You will be impressed with its performance and versatility whether you're out for a day of adventure, watersports or relaxation.







CREST II

FEATURES













COLOR PALETTE











Steel-Platinum



Platinum-Graphite













	210	230	250
Length Overall	21' 8"	23' 8"	25' 8"
Beam	8' 6"	8' 6"	8' 6"
Tube Diameter	25"	25"	25"
(HP - Standard/CP2+ Max HP - CPT	115/150 250	115/150 250	115/150 250
Max Capacity 2 Pontoons 3 Pontoons	1,692/12 1,792/13	1,692/12 1,992/14	1,974/15 2,367/16
Weight (approx) without Engine	1,925	2,025	2,558
			51













CREST I

Crest I offers the layouts and amenities to provide the experience you desire on the water, whether its tubing, wakeboarding, fishing or simply kicking back and relaxing.





CRESTIFEATURES





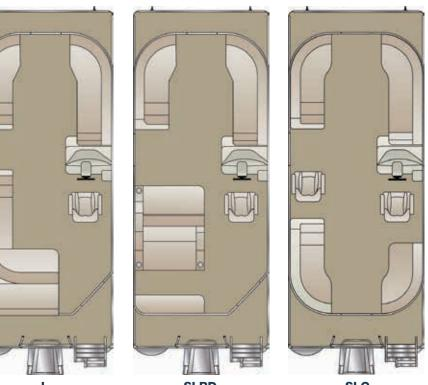












COLOR PALETTE







Platinum

Cabernet

Graphite

Navy


wnit Metal

FLOOR PLAN AND DIMENSIONS

	200	220
Length Overall	21' 6"	23' 5"
Beam	8' 6"	8' 6"
Tube Diameter	25"	25"
Max HP - Standard Max HP - CPT	115 150	115 150
Max Capacity 2 Pontoons 3 Pontoons	1,551/10 2,621/11	1,692/12 2,915/12
Weight (approx) without Engine	2,302	2,450

CREST I FISH FEATURES

















FLOOR PLAN AND DIMENSIONS

	200	220
Length Overall	21' 4"	23' 8"
Beam	8' 6"	8' 6"
Tube Diameter	25"	25"
Max HP - Standard Max HP - CPT	115 150	115 150
Max Capacity 2 Pontoons 3 Pontoons	1,551/10 2,649/13	1,692/12 2,944/13
Weight (approx) without Engine	2,302	2,450

FLOORING **ONLY THE BEST UNDER YOUR FEET**



MATERIAL CHOICES:





Tan Seagrass Tweed




Teak and Holly Deluxe Polyvinyl



Tropic Life Deluxe Polyvinyl



Cabin Life Deluxe Polyvinyl





Gray Seagrass Tweed



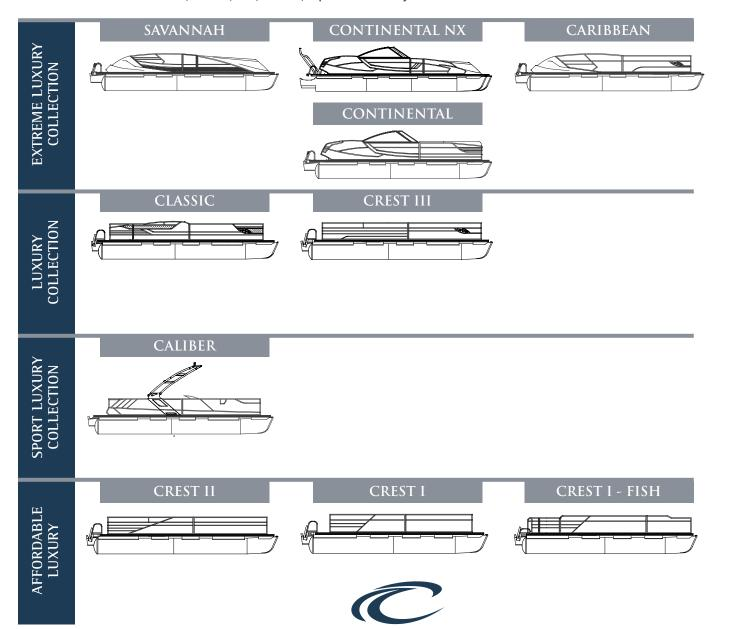
Weathered Gray Deluxe Polyvinyl



Tropic Life Deluxe Polyvinyl

THE CREST COLLECTION

Every Crest interior is expertly color coordinated and designed by Crest focus groups as well as our Crest design team. We go to great lengths to ensure that the floor covering and the interior are color matched. <u>Each</u> Crest model is available in a light gray or tan interior. We choose the best Marine Grade vinyl and fabrics that include 30 ounce, Hi-Loft, Soft, Durable, Expanded Back Vinyl that features PermaGuard Stain Protection.



SALTWATER CAN BE TOUGH ON BOATS. **CREST IS TOUGH** ON SALT.

SGM 1003 "SALT SHIELD" PROTECTION

COVERAGE

SGM1003 Hybrid passivation **for Marine Aluminum.** This impenetrable shield provides hydro- and oleophobic surface properties with high wear resistance. The "Salt Shield" Protection is applied at Crest to predetermined componentry on your boat. This one-of-akind technology "Salt Shield"



protects aluminum from harsh marine elements. environmental wear plus provides corrosion, chemical, erosion and fouling protection. In addition to the "Salt Shield" Protection, the Crest Saltwater Package includes: Transom Mounted Zinc Anodes, Battery cutoff and emblem. See your Crest Dealer for complete deta

- Docking and Navigation Lights
- Stainless Steel Boarding Ladder
- Gas Cap and Vent
- Stainless Steel Mesh
- Bimini Hardware
- Corner Castings
- Grab Handles
- Horn Grill
- Cleats

Stainless Steel fasteners and a solid extruded 5/8" aluminum keel.

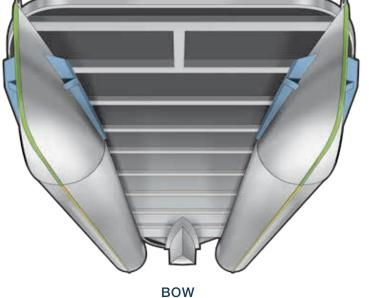
For added saltwater

protection, Crest pontoons

Rails. Deutsch Connectors.

eature: Powder Coated

STANDARD 2 TUBE





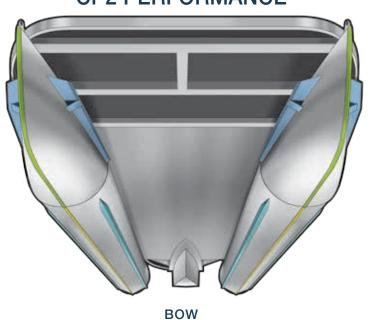
STERN

AVAILABLE ON:

CREST I, CREST II, CREST III, CALIBER AND CLASSIC

- Large 25" diameter tubes
- 4 fully sealed airtight chambers for added strength, durability, floatation, and safety
- Exclusive extruded 5/8" keel
- .100" thick aluminum 49" nose cone on Crest I, II. & III 55" nose cone on Caliber and Classic
- .125" thick aluminum end caps
- 28 gallon fuel tank
- 20" transom height

CP2 PERFORMANCE





25" 25" 25"

BOW

CPT PERFORMANCE

AVAILABLE ON:

CREST I, CREST II AND CREST III

- 2 25" diameter outside tubes with lifting strakes, and a third 25" diameter center tube with 2 lifting strakes
- 4 fully sealed airtight chambers for added strength, durability, floatation, and safety
- Exclusive extruded 5/8" keel
- .100" thick aluminum 49" nose cone on Crest I. II. & III
- .125" thick aluminum end caps
- Aluminum underskin
- Ski tow bar
- Includes SeaStar Hyrdraulic Steering
- Non integrated transom
- 26 gallon fuel tank • 20" transom height

STERN

AVAILABLE ON:

CREST III, CALIBER, CLASSIC, CARIBBEAN, CONTINENTAL AND SAVANNAH

STERN

BOW

26"

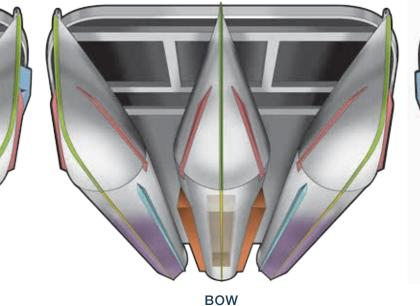
CP3 PERFORMANCE

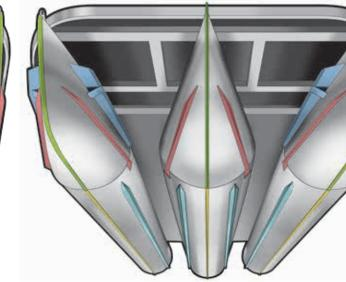
- 2 25" diameter outside tubes with lifting strakes, and a third 26" diameter center tube with 2 performance lifting strakes
- 4 fully sealed airtight chambers for added strength, durability, floatation, and safety
- Exclusive extruded 5/8" keel
- .100" thick aluminum 55" nose cone
- .125" thick aluminum end caps
- Aluminum underskin Ski tow bar

25"

- Includes SeaStar Hyrdraulic Steering
- Integrated transom
- 52 gallon fuel tank
- 20" transom height

CP3 PERFORMANCE OPTIONS





CP3 NX PERFORMANCE



AVAILABLE ON:

CREST III, CALIBER, CLASSIC,

CARIBBEAN, CONTINENTAL

AND SAVANNAH





BOW

STERN

AVAILABLE ON:

CONTINENTAL NX

- 26" diameter tubes with dual performance lifting strakes on all tubes.
- 4 fully sealed airtight chambers for added strength, durability, floatation, and safety
- Exclusive extruded 5/8" keel
- .100" thick aluminum 55" nose cone
- .125" thick aluminum end caps
- Aluminum underskin
- Ski tow bar
- Optional SeaStar Hyrdraulic Steering
- Integrated transom
- Optional 13.25 cubic foot in-floor storage
- 150 gallon fuel tank

STERN

AVAILABLE ON:

CREST I. CREST II. CREST III. CALIBER AND CLASSIC

- Large 25" diameter tubes
- 4 fully sealed airtight chambers for added strength, durability, floatation, and safety
- Exclusive extruded 5/8" keel
- .100" thick aluminum 49" nose cone on Crest I, II. & III 55" nose cone on Caliber and Classic
- .125" thick aluminum end caps
- Aluminum underskin

CP2+ PERFORMANCE:

- Includes SeaStar Hyrdraulic Steering (Available on Caliber and Classic)
- 28 gallon fuel tank
- 20" transom height

Lower Spray Shields Front Nose Cone Protector













25"



20" transom height

In-floor Ski Storage

Optional power assist steering

Optional 13.25 cubic foot in-floor storage

HPT "V" Outside tubes for enhanced maneuvering

High Performance "V" Tube

25" transom height on twin engine

Upper Spray Shields

SPECIFICATION CHART

		Savannah	CONTINENTAL	CONTINENTAL NX	CARIBBEAN	CLASSIC
ᇜ	.04" Thick Aluminum Exterior Accent Color "Rattle Free" Fence Panel	S	S	S	S	S
PANE	Docking Lights - Fence Mounted	S	S	S	S	S
GE P	Full Length Stainless Steel Gate Hinge (400 lb. capacity)	S	S	S	S	S
BEN	Lift and Lock, 90° Angle Safety Gates	S	S	S	S	S
IG, I	Powder Coated Fence Rail - Heavy Duty, Hammer Texture	S	S	S	S	S
VILING, FENCE AND FIBERGL/	Rail Deck Spacers	S	S	S	S	S
₩	Stainless Steel Mesh Fence Panel Accents	S	S	S	S	S

		SAVANNAH	CONTINENTAL	CONTINENTAL NX	CARIBBEAN	CLASSIC
	1.25" Powder Coated, Square Ribbed Aluminum Extrusion Bimini Frame With Adjustable Support Legs and Trailering Struts	S	S	S	S	S
CANVAS, BIMINI AND HARDWARE	1.25" Square Ribbed Aluminum Extrusion Bimini Frame With Adjustable Support Legs and Trailering Struts	NA	NA	NA	S	S
3IMI	Bimini Top - Additional 7' in Bow	NA	NA	NA	NA	S
AS, F ARD	Mooring Cover	S	S	S	S	S
N	Quick Release Hardware	S	S	S	S	S
2	Stainless Steel Cleats	S	S	S	S	S
	Stainless Steel Fasteners	S	S	S	S	S

		SAVANNAH	CONTINENTAL	CONTINENTAL NX	CARIBBEAN	CLASSIC
	Cooler and Ottoman - Fiberglass	0	0	0	0	0
	Cooler Bag, Soft Sided - Crest Logo'd	S	S	S	S	S
J.R	Cup Holders - Moveable (2)	S	S	S	S	S
INTERIOR	Floor Covering - Luxury Poly Vinyl or SeaGrass	S	S	S	S	S
AND INT	Furniture Vinyl - 30 oz., Marine Grade, Hi-Loft Soft, Durable, Expanded Back Vinyl Featuring PermaGuard Stain Protection	NA	S	NA	NA	S
	LED Lighted Cup holders	S	S	S	S	0
II.	Luxury Leather or Sport Upholstery - Soft Touch (Choose Tan or Light Gray)	S	NA	S	S	NA
FURNITURE	Portside Bow Group (only on 250 Models only - Privacy / Changing Room NA w/this option)	NA	NA	NA	NA	0
	Rotocast, Vented Seat Bases	NA	NA	NA	NA	S
	Table	S	S	S	S	S

		SAVANNAH	CONTINENTAL	CONTINENTAL NX	CARIBBEAN	CLASSIC
	.08" Thick Aluminum Pontoon Tubes	S	S	S	S	S
	.100 Thick Aluminum "M" Brackets (64", 51" & 27")	S	S	S	S	S
	.25" Thick Extruded Aluminum, 4-sided Box Beam Channel Cross members with Variable 15" on Center Spacing (CPT & CP3)	S	S	S	S	S
*	25" Diameter Round, .08 Thick Aluminum Tubes (Standard 2 Tube, CP2, CP2+ and CPT)	NA	NA	NA	NA	S
	25"/26"/25" Diameter Round, .16 Thick Aluminum Center Tubes (CP3) (last 10')	S	S	S	S	0
	3/4" - 7 Ply Marine Grade Decking	S	S	S	S	S
	5/8" Solid Aluminum Extruded Full Keel	S	S	S	S	S
	Boarding Ladder - 4-Step - Stainless Steel - Telescoping	S	S	S	S	S
Z	Bow Filler Seat/Cushion	NA	0	NA	0	0
UCTIC	CP2+ Performance - (2) 25" Round Tubes, Aluminum Underskin, Lifting Strakes. SeaStar Hydraulic Steering and 28 Gallon Fuel Tank	NA	NA	NA	NA	0
	CP3 NX Performance (3) 26" Round Tubes, Aluminum Underskin, Lifting Strakes, SeaStar Hydraulic Steering, Deluxe Aluminum "Beast" Ski Tow Bar, Integrated Transom and 150 Gallon Fuel Tank (Twin Engine)	NA	NA	S	NA	NA
	CP3 Performance (2) 25" Round Tubes, (1) 26" Round Center Tube, Aluminum Underskin, Lifting Strakes, SeaStar Hydraulic Steering, Deluxe Aluminum "Junior Beast" Ski Tow Bar, Integrated Transom and 52 Gallon Fuel Tank	0	0	0	0	0
SAN	Deluxe Aluminum "Junior Beast" Ski Tow Bar	S	S	S	S	0
DECK, CHASSIS AND	4 Independent Fully Sealed, Air Tight Chambers	S	S	S	S	S
용	Gate Stops	S	S	S	S	S
, X	In Floor Ski Storage (13.25 cu. ft.) on CP3	0	0	0	0	0
)E	Nose Cone (55")100 Thick Aluminum	S	S	S	S	S
	Ribbed Aluminum Under Deck Skirting	S	S	S	S	S
	SeaCure Deck Construction - (CP3) Thru Bolted and Tech-Screwed	S	S	S	S	0
	SeaCure Luxury Deck Construction - (CP3) Thru Bolted and Tech-Screwed With Unibody Substructure	S	S	S	S	0
	Ski Tow Bar - Junior Beast Aluminum	S	S	S	S	0
	Ski Tow Bar - Junior Beast Powder Coated Aluminum	0	0	0	0	0
	Stainless Steel Rub Rail Insert	0	0	0	0	0
	Standard 2 Tube, 25" Diameter Round Tubes with Integrated 28 Gallon Fuel Tank	NA	NA	NA	NA	S
	UnderDeck LED Lighting	0	0	0	0	0

		SAVANNAH	CONTINENTAL	CONTINENTAL NX	CARIBBEAN	CLASSIC
SNOI	Dual Battery Switch and Battery Boxes with Tie Downs	0	0	0	0	0
	Dual Battery Switch and Battery Boxes with Tie Downs and Charger	0	0	0	0	0
OPT	Saltwater Deluxe Package - Transom Mounted Zinc Anodes, Battery Cutoff Switch, Salt Shield Protection and Saltwater Series Emblem	0	0	0	0	0

SPECIFICATION CHART

		SAVANNAH	CONTINENTAL	CONTINENTAL NX	CARIBBEAN	CLASSIC
	29" High Back King Wide Reclining, Swiveling and Sliding Helm Chair	0	NA	NA	0	0
	Aluminum Billet Dash and Switch Panel	S	0	0	0	0
	Captain's Cooled Cup Holder	0	0	0	0	0
	Gauge Panel - Fuel, Tachometer, Trim and Volt	S	S	S	S	S
HELM	GPS/Sonar/Fish Finder - SIMRAD	S	S	S	S	S
포	Steering - Power Assisted	0	0	0	0	0
	Steering - Sea Star Hydraulic	S	S	S	S	0
	Steering - SeaStar Extreme	NA	NA	NA	NA	S
	Tilt Steering Wheel	S	S	S	S	S

		Savannah	CONTINENTAL	CONTINENTAL NX	CARIBBEAN	CLASSIC
NO AND ELECTRONICS	Audio System: Fusion MS-BB300R Head Unit, (6) Fusion Speakers, Fusion Subwoofer and Fusion Amplifier	S	S	S	S	NA
	Audio System: Fusion MS-BB300R Head Unit, (8) Fusion Speakers, Fusion Subwoofer and Fusion Amplifier	0	0	0	0	NA
	Audio System: Fusion MS-RA70N Head Unit with (4) Fusion Speakers with LED Speaker Ring	NA	S	S	NA	S
	Audio System: Fusion MS-RA70N Head Unit, (6) Fusion Speakers with Fusion Subwoofer and Fusion Amplifier	NA	0	0	NA	0
AUDIO	Audio System: Fusion MS-RA70N Head Unit, (8) Fusion LED Speakers, Fusion Subwoofer and Fusion Amplifier	NA	0	0	NA	0

		CALIBER	CREST III	CREST II	CREST I FISH	CREST I
	.08" Thick Aluminum Pontoon Tubes	S	S	S	S	S
	.100 Thick Aluminum "M" Brackets (64", 51" & 27")	S	S	S	S	S
	.19" Thick Aluminum, 3-sided ("C" Channel) Cross Members with Variable 15" on Center Spacing and Transom Box Beam (2-tube)	S	S	S	S	S
	.25" Thick Extruded Aluminum, 4-sided Box Beam Channel Cross members with Variable 15" on Center Spacing (CPT & CP3)	S	S	S	S	S
	1.25" Aluminum Extrusion and PermaPanel Constructed Furniture w/ Pass-Thru, Continuous Ventilation Storage	NA	NA	S	S	S
	25" Diameter Round, .08 Thick Aluminum Tubes (Standard 2 Tube, CP2, CP2+ and CPT)	S	S	S	S	S
	25"/26"/25" Diameter Round, .16 Thick Aluminum Center Tubes (CP3) (last 10')	0	0	NA	NA	NA
	3/4" - 7 Ply Marine Grade Decking	S	S	S	S	S
	5/8" Solid Aluminum Extruded Full Keel	S	S	S	S	S
	Boarding Ladder - 4-Step - Aluminum - Folding	NA	NA	NA	S	S
	Boarding Ladder - 4-Step - Stainless Steel - Telescoping	S	S	S	NA	NA
	Bow Filler Seat/Cushion	Ο	0	0	NA	0
NOI	CP2 Performance - (2) 25" Round Tubes, Aluminum Underskin, Lifting Strakes with Integrated 28 Gallon Fuel Tank	NA	NA	0	0	Ο
AND CONSTRUCTION	CP2+ Performance - (2) 25" Round Tubes, Aluminum Underskin, Lifting Strakes. SeaStar Hydraulic Steering and 28 Gallon Fuel Tank	0	0	NA	NA	NA
ONST	CP3 Performance (2) 25" Round Tubes, (1) 26" Round Center Tube, Aluminum Underskin, Lifting Strakes, SeaStar Hydraulic Steering, Deluxe Aluminum "Junior Beast" Ski Tow Bar, Integrated Transom and 52 Gallon Fuel Tank	0	0	NA	NA	NA
AND C	CPT (3) 25" Round Tubes, Aluminum Underskin, Lifting Strakes, SeaStar Hydraulic Steering, Stainless Steel Ski Tow Bar (Turbo Swing Ski Tow on Crest I Fish) and 26 Gallon Fuel Tank	NA	0	0	0	0
IS /	4 Independent Fully Sealed, Air Tight Chambers	NA	NA	NA	S	S
ASS	Gate Stops	S	S	S	S	S
DECK, CHASSIS	In Floor Ski Storage (13.25 cu. ft.) on CP3	0	0	NA	NA	NA
ECK	Nose Cone (49")100 Thick Aluminum	NA	S	S	S	S
□	Nose Cone (55")100 Thick Aluminum	S	NA	NA	NA	NA
	Ribbed Aluminum Under Deck Skirting	S	S	S	S	S
	SeaCure Deck Construction - (CP3) Thru Bolted and Tech-Screwed	0	0	NA	NA	NA
	SeaCure Deck Construction - (Std. 2-Tube, CP2, CP2+ and CPT) Thru Bolted and/or Tech Screwed (Deck and/or Rail)	NA	S	S	S	S
	SeaCure Luxury Deck Construction - (CP3) Thru Bolted and Tech-Screwed With Unibody Substructure	0	0	NA	NA	NA
	Ski Tow Bar - Junior Beast Aluminum	0	0	0	NA	NA
	Ski Tow Bar - Junior Beast Powder Coated Aluminum	0	0	0	NA	NA
	Ski Tow Bar - Stainless Steel	NA	NA	0	NA	0
	Ski Tow Bar - Turbo Swing	NA	NA	NA	0	NA
	Stainless Steel Rub Rail Insert	0	NA	NA	NA	NA
	Standard 2 Tube, 25" Diameter Round Tubes with Integrated 28 Gallon Fuel Tank	S	S	S	S	S
	UnderDeck LED Lighting	0	0	0	NA	NA

Crest Marine LLC reserves the right to make specification and manufacturing changes at anytime without notice and without

responsibility for existing units. Crest Marine LLC assumes no responsibility for errors and omissions in this document.

Crest Marine LLC reserves the right to make specification and manufacturing changes at anytime without notice and without responsibility for existing units. Crest Marine LLC assumes no responsibility for errors and omissions in this document.

67

SPECIFICATION CHART

		CALIBER	CREST III	CREST II	CREST I FISH	CREST I
	.04" Thick Aluminum Exterior Accent Color "Rattle Free" Fence Panel	S	S	S	S	S
PANEL ASS	Docking Lights - Fence Mounted	S	NA	S	Ο	0
SE P GLA	Full Length Stainless Steel Gate Hinge (400 lb. capacity)	S	S	S	S	S
EN.	Lift and Lock, 90° Angle Safety Gates	S	S	S	S	S
IG, F	Powder Coated Fence Rail - Heavy Duty, Hammer Texture	S	S	S	S	S
RAILING, FENCE F AND FIBERGLA	Rail Deck Spacers	S	S	S	S	S
<u>,</u>	Stainless Steel Mesh Fence Panel Accents	S	S	S	S	S
		CALIBER	CREST III	CREST II	CREST I FISH	CREST I
	1.25" Powder Coated, Square Ribbed Aluminum Extrusion Bimini Frame With Adjustable Support Legs and Trailering Struts	S	S	S	S	S

		CALIBER	CREST III	CREST II	CREST I FISH	CREST I
NI AND	1.25" Powder Coated, Square Ribbed Aluminum Extrusion Bimini Frame With Adjustable Support Legs and Trailering Struts	S	S	S	S	S
	1.25" Powder Coated, Square Ribbed Aluminum Extrusion Fence Rail with 1" Extrusion "D" Rail Accents	S	S	S	S	S
WAI	Bimini Top - Additional 7' in Bow	S	S	S	S	S
IS, E	Mooring Cover	S	S	S	S	S
CANVAS, BIMINI / HARDWARE	Quick Release Hardware	S	S	S	S	S
S	Stainless Steel Cleats	S	S	S	S	S
	Stainless Steel Fasteners	S	S	S	S	S

		CALIBER	CREST III	CREST II	CREST I FISH	CREST I
SNOI	Dual Battery Switch and Battery Boxes with Tie Downs	0	0	0	0	0
	Dual Battery Switch and Battery Boxes with Tie Downs and Charger	Ο	0	0	0	0
OPT	Saltwater Deluxe Package - Transom Mounted Zinc Anodes, Battery Cutoff Switch, Salt Shield Protection and Saltwater Series Emblem	0	0	0	0	0

	CALIBER	CREST III	CREST II	CREST I FISH	CREST I
26" Mid Back Swiveling and Sliding Helm Chair with Arm Rests	NA	NA	NA	S	S
26" Mid Back Swiveling, Sliding and Reclining Helm Chair with Arm Rests (x2 for SLC and SF) (x4 for C4)	NA	NA	S	0	0
Aluminum Billet Dash and Switch Panel	0	NA	NA	NA	NA
Captain's Cooled Cup Holder	Ο	Ο	0	0	Ο
Depth Finder - 2" Round Faria Gauge	NA	0	0	0	0
Gauge Panel - Fuel, Tachometer, Trim and Volt	S	S	S	S	S
Gauges - Hour Meter	NA	0	0	0	0
GPS/Sonar/Fish Finder - Lowrance	NA	0	0	0	0
GPS/Sonar/Fish Finder - SIMRAD	S	NA	NA	NA	NA
Steering - Power Assisted	0	0	0	0	0
Steering - Sea Star Hydraulic	0	0	0	0	0
Steering - SeaStar Extreme	S	S	S	S	S
Tilt Steering Wheel	S	S	S	S	S
	CALIBER	CREST III	CREST II	CREST I FISH	CREST I
Audio System: Fusion MS-RA205 Head Unit with (4) Fusion Speakers	NA	S	S	S	S
Audio System: Fusion MS-RA70M Head Unit with (4) Fusion Speakers					

		CALIBLE	CREST III	CREST II	CREST I FISH	CKEST I
AUDIO AND ELECTRONICS	Audio System: Fusion MS-RA205 Head Unit with (4) Fusion Speakers	NA	S	S	S	S
	Audio System: Fusion MS-RA70N Head Unit with (4) Fusion Speakers with LED Speaker Ring	S	0	0	0	0
	Audio System: Fusion MS-RA70N Head Unit, (6) Fusion Speakers with Fusion Subwoofer and Fusion Amplifier	0	NA	NA	NA	NA
	Audio System: Fusion MS-RA70N Head Unit, (8) Fusion LED Speakers, Fusion Subwoofer and Fusion Amplifier	0	NA	NA	NA	NA
	Audio System: Fusion MS-RA70N Head Unit, (8) Fusion LED Speakers with Fusion Subwoofer, Fusion Amplifier and Fusion/Crest Logo'd Speaker Cans	0	NA	NA	NA	NA

		CALIBER	CREST III	CREST II	CREST I FISH	CREST I
URNITURE AND INTERIOR	Cooler and Ottoman - Fiberglass	0	0	0	0	0
	Cooler Bag, Soft Sided - Crest Logo'd	S	S	S	S	S
	Cup Holders - Moveable (2)	0	0	0	0	0
	Floor Covering - Luxury Polyvinyl or Seagrass	S	S	0	Ο	Ο
	Floor Covering - Polyvinyl	NA	NA	S	S	S
	Furniture Vinyl - 30 oz., Marine Grade, Hi-Loft Soft, Durable, Expanded Back Vinyl Featuring PermaGuard Stain Protection	S	S	S	S	S
	LED Lighted Cup Holders	0	NA	NA	NA	NA
	Table	S	S	S	0	0

WHY 15 CREST BEST?

FULLY SEALED CHAMBERS – Our tubes

have 4 – fully sealed chambers to ensure maximum protection, flotation and safety.

THICKEST AND LONGEST

NOSE CONES – Our nose cones have the thickest gauge aluminum in the industry – 20% thicker than the competition. They're also longer than most to enhance handling.



DOUBLE SPLASH GUARDS -

Two splash guards on our nose cones improves ride quality, virtually eliminating water spray. (Not available on Crest I and Crest II)

THICKEST END CAPS -

Our end caps, which are 25% thicker than the competition, are designed to take a beating.

THICKEST CROSS MEMBERS –

The cross members on our chassis are 50% thicker than most, delivering best-in-class ride quality.



SUPERIOR DECK AND FLOOR COVERING -

We use 3/4" 7-ply, marine-grade decking with a lifetime warranty. All of our boats have either polyvinyl or woven vinyl floor coverings that resist mold and mildew.



INTEGRATED FUEL TANKS -

We engineer and integrate our fuel tanks into the motor well or into the tube, allowing for more deck space and improved ride quality.

90° FENCE RAILS & THICKEST FENCE PANELS –

We use thick 11/4" textured, extruded aluminum. All rail corners and gates are mitered at 90°, virtually eliminating pinch points. Our full-height panels are 33% thicker than most.

FULL LENGTH PIANO HINGES – Crest adds

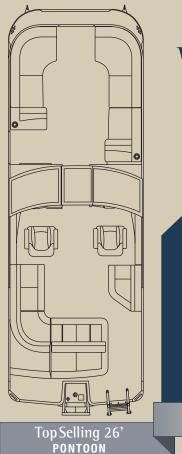
strength to its fence gates by using a single, full-length, piano style hinge on every gate. We also install gate locks, gate stops, and child-proof safety stops.



POWDER COATED, HEAVY DUTY RAILS –

We powder coat our fence rails for a superior look, feel and style.

CREST DESIGNED AND BUILT FIBERGLASS HELM STANDS – Unlike thin blow-molded plastic, our helms are designed out of fiberglass. We don't skimp on quality.



WHY A PONTOON
BOAT SHOULD BE
YOUR BOAT OF
CHOICE.

TODAY'S 26'
TRIPLE PONTOON



TODAY'S 26'
STERN DRIVE

26'6" LOA

8'6" BEAM

17 PASSENGER

300HP HORSEPOWER

52 GAL. FUEL CAPACITY

NICELY EQUIPPED PRICE

\$84,617 + TAX, FREIGHT, PREP

#1 Selling 26' F/G
STERN DRIVE

26'2"

8'6"

YACHT CERTIFIED

300нр

69 GAL.

\$114,691 + TAX, FREIGHT, PREP

OUR WARRANTY

Our confidence in our materials, our methods and our suppliers allows us to offer a solid warranty on your Crest pontoon.

The Crest Marine warranty provides peace of mind and value by offering warranties for structure and components.

This is an added benefit to a Crest Marine pontoon's resale value and the respect that a Crest brings to the market.

- 5-year Bow to Stern Warranty
- Limited Lifetime Structural Warranty
- Limited Lifetime Hull Warranty

Visit www.crestpontoonboats.com or visit your local Crest Marine dealer for additional information. Visit us on facebook at www.facebook.com/CrestPontoonBoats for additional images and details.



THE FASTEST GROWING PONTOON BRAND IN THE WORLD.

Crest Marine LLC | 2710 South M-52, P.O. Box 190 | Owosso, Michigan 48867 | 989.725.5188 www.crestpontoonboats.com



