





Since 1957, we've built our legacy on a foundation of structural superiority, innovation, style, comfort, precision and performance. Our commitment to Quality and Excellence never stops. Never has, never will. Whether it's our craftsmanship, our superior engineering or our reliability, it's what we do; it's who we are. It's in our DNA.

Since those early days, our single-minded purpose has been to build the most exciting, luxurious, cutting-edge pontoon boats in the world. Crest boats are forged in the heart of Michigan — America's home of invention, innovation and ingenuity — where grit, hard work and determination aren't just buzzwords, but a way of life. We believe if you want something done right, you do it yourself. So we create, handcraft and manufacture our boats all under one roof.

At Crest, every day is an opportunity to build the world's finest pontoon boats, with unmatched comfort, style and all-around performance. Our expectation is nothing less than providing you with the finest boating experience possible. So when you settle in behind the wheel of your new 2018 Crest, turn the key and head for open water, we'll be with you, every step of the way.





# THE CREST COLLECTION 2018

## AFTER MORE THAN 60 YEARS, WE'RE STILL THE FASTEST GROWING.

No other pontoon boat company can keep up with Crest. We believe there are more than a few reasons for this. Six of them, to be precise, which drive our product development, engineering and ultimately, our entire organization: Structural Superiority, Innovation, Style, Comfort, Precision and Performance.

These pillars are the foundation that assures you a great sense of pride and many years of boating enjoyment from your Crest Pontoon ownership experience.

YOU CAN SEE AND EXPERIENCE THE DIFFERENCE THAT IT MAKES THE FIRST TIME YOU SET FOOT ON A CREST.

SAVANNAH	4-9
CONTINENTAL NX	10-15
CONTINENTAL	16-21
CARIBBEAN	22-27
CLASSIC	28-33
CALIBER	34-39
CREST III	40-45
CREST II	46-51
CREST I/FISH	52-59
CALYPSO	60-65

# SAVANNAH



## Luxury and Performance The Savannah is our ultimate expression

The Savannah is our ultimate expression of innovation. Designed with the best in performance, style and precision, the Savannah challenges the idea of what a pontoon should be.









## 2018 SAVANNAH

Savannah is the embodiment of a true, premium watercraft — down to the very last detail. If you're drawn to the Savannah's modern design, look closer and you'll be even more impressed. From careful, precise stitching to elegant instrumentation, no detail has been overlooked.















### SAVANNAH FEATURES















- 1 Custom fiberglass seat bases with integrated cooler boxes. 2 Crest-exclusive decking materials including Tropic Life deluxe polyvinyl.
- 3 Custom Savannah fiberglass helm with windscreen and aluminum billet dash panel. 4 Simrad GO5 display and SeaStar Optimus Electronic Power Steering. 5 Fusion head unit, (8) Fusion 6 3/4" speakers, Fusion 10" subwoofer and 1600W amplifier. 6 Drink holders with LED lighting. 7 Custom fiberglass seat bases with ample integrated storage. 8 Premium, plush hand-stitched upholstery. 9 Stainless-steel, telescoping four-step boarding ladder. 10 29" high back helm recliner with flip-up bolster.







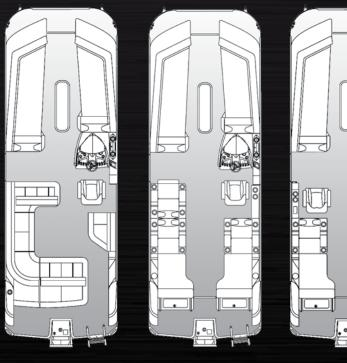
#### **SAVANNAH COLOR PALETTE\***

PRIMARY COLOR White Graphite ACCENT PANEL Graphite Metallic Gelcoat Great White SECONDARY ACCENT PANEL Platinum

White

### **FLOOR PLANS AND DIMENSIONS**

	<b>700 212</b>	<b>200 9FK2</b>	<b>700 9FKP</b>
LENGTH OVERALL	26' 6"	26' 6"	26' 6"
BEAM	8' 6"	8' 6"	8' 6"
PONTOON DIAMETER	25"/26"/25"	25"/26"/25"	25"/26"/25"
MAX HP - CP3 (PWR)	400HP	400HP	400HP
MAX CAPACITY CP3 PERFORMANCE	2,647/13	2,647/13	2,647/13
WEIGHT (APPROX) WITHOUT ENGINE	3,304	3,304	3,304



SLS

SLR2

**SLRC** 

# CONTINENTALNX



#### Luxury, Power, Performance

The Continental NX is a pontoon, but feels like so much more. Melding the innovation of a full walk-through windshield with an optional twin engine powerplant for top speeds over 60 mph, it blurs the line between pontoon and sport cruiser.









## 2018 CONTINENTAL NX

The Continental 270 NX is proof that we're not afraid of new ideas. Blending the power of optional twin engines and style of a walk-through windshield goes beyond looks; the NX takes the pontoon to the next level.
















### CONTINENTAL NX FEATURES









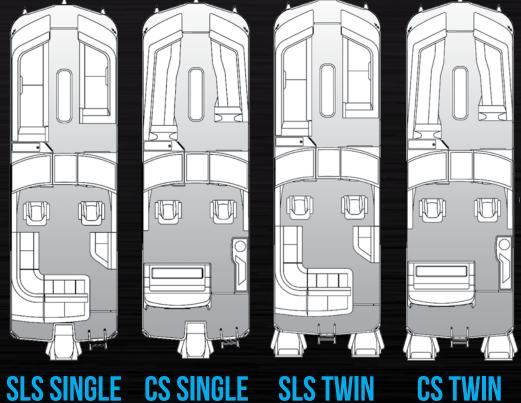






1 Recessed drink holders with LED lighting. 2 29" high back helm recliner with flip-up bolster. 3 In-floor ski storage. 4 Movable drink holders. 5 Fusion speakers with custom LED lighting. 6 Ample integrated storage solutions. 7 Igloo 25-quart cooler included. 8 Luxury seating with integrated privacy curtain and frame. 9 Fusion head unit with Bluetooth, Fusion Link app, USB/AUX and (8) Fusion 6 1/2", 230W LED speakers with Fusion 10" 450W LED subwoofer and Fusion 1600W, 5-channel amplifier.







#### **CONTINENTAL NX COLOR PALETTE\***

PRIMARY COLOR

ACCENT PANEL

**CS TWIN** 

Steel

Platinum

#### **FLOOR PLANS AND DIMENSIONS**

270 NX **270 NX** 270 NX SLS 270 NX CS TWIN - SLS TWIN - CS

LENGTH OVERALL	28' 8"	28' 8"	28' 8"	28' 8"
BEAM	8' 6"	8' 6"	8' 6"	8' 6"
PONTOON DIAMETER	26"/26"/26"	26"/26"/26"	26"/26"/26"	26"/26"/26"
MAX HP - CP3 (PWR)	400HP	400HP	800HP	800HP
MAX CAPACITY 3 PONTOONS	1,974/14	1,410/10	1,128/10	1,128/10
WEIGHT (APPROX) WITHOUT ENGINE	4,025	4,025	4,225	4,225

# CONTINENTAL



## Quality, Craftsmanship and Performance

The high level of quality and craftsmanship you have come to expect from Crest is exhibited everywhere in the Continental, providing you you with a superior experience every time you ride.









Sporty Luxury for Everyone

## 2018 CONTINENTAL

The first pontoon to sport an integrated windshield, the Continental was designed with a walk-through feature, allowing easy access to the entire platform. With the Continental, the division between a luxury sport cruiser and a pontoon vanishes — all for your enjoyment.















### CONTINENTAL FEATURES
















- 1 Custom fiberglass seat bases with courtesy lighting. 2 Abundant built-in storage and drink holders. 3 Fusion speakers with custom LED lighting.
- 4 29" high back helm recliner with flip-up bolster. 5 Stern starboard entertainment center with sink and potable water tank. 6 Fusion head unit with Bluetooth, Fusion Link app, USB/AUX and (8) Fusion 6 1/2", 230W LED speakers with Fusion 10" 450W LED subwoofer and Fusion 1600W, 5-channel amplifier. 7 Custom Continental dual console with woodgrain accents and TaylorMade full height, wraparound windshield.
- 8 Bimini top with adjustable support leg trailering struts. 9 Movable drink holders.





SLR2

CS

SLS



#### **CONTINENTAL COLOR PALETTE\***

PRIMARY COLOR

ACCENT PANEL

Light Gray Gelcoat Tan Gelcoat

Platinum

White

#### **FLOOR PLANS AND DIMENSIONS**

	250 SLS	25U SLK2	250 US
LENGTH OVERALL	26' 6"	26' 6"	26' 6"
BEAM	8' 6"	8' 6"	8' 6"
PONTOON DIAMETER	25"/26"/25"	25"/26"/25"	25"/26"/25"
MAX HP - CP3 (PWR)	400HP	400HP	400HP
MAX CAPACITY 3 PONTOONS	1,833/13	1,833/13	1,692/12
WEIGHT (APPROX) WITHOUT ENGINE	3,825	3,825	3,825

Graphite

# CARIBBEAN



#### Style with a Surprise

Caribbean's styling impresses with multiple upholstery textures, a rich color palette and a generous selection of flooring options. Performance and style combine to deliver an unforgettable experience.










## 2018 CARIBBEAN

Caribbean takes you from relaxing to riveting in the blink of an eye. Built for cruising comfort, it can switch to water sport performance at your command. Its versatile performance and posh interior are matched by its superior durability.















### CARIBBEAN FEATURES











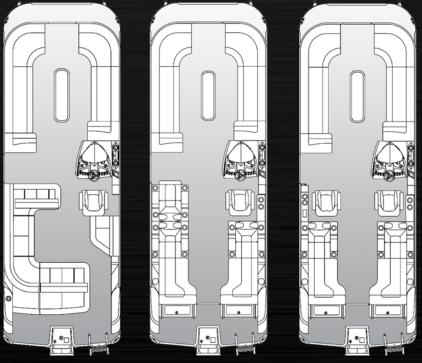






1 Custom Caribbean fiberglass helm stand with windscreen, billet dash, Simrad GO5 display and Sea Star Solutions Optimus EPS. 2 Storage integrated into seat bases. 3 Integrated cooler boxes. 4 Glovebox with 12V accessory power. 4 Courtesy lighting. 6 & 7 Fusion head unit with AUX/USB, (8) Fusion 6 3/4", Fusion 10" subwoofer and 1600W amplifier. 8 Custom fiberglass seat bases with courtesy lighting and built-in drink holders. 9 Captain's cooled cup holder. 10 Bow filler seat.





SLR2

**SLRC** 

SLS





#### **CARIBBEAN COLOR PALETTE\***

PRIMARY COLOR White Graphite ACCENT PANEL Great White Gelcoat Graphite Metallic Gelcoat SECONDARY ACCENT PANEL Platinum

#### **FLOOR PLANS AND DIMENSIONS**

	250 SLS	250 SLK2	25U SLKU
LENGTH OVERALL	26' 6"	26' 6"	26' 6"
BEAM	8' 6"	8' 6"	8' 6"
PONTOON DIAMETER	25"/26"/25"	25"/26"/25"	25"/26"/25"
MAX HP - CP3 (PWR)	400HP	400HP	400HP
MAX CAPACITY 3 PONTOONS	1,833/13	1,833/13	1,833/13
WEIGHT (APPROX) WITHOUT ENGINE	3,644	3,644	3,644

White

## CLASSIC



### Flexibility Defined Classic offers a variety of models

Classic offers a variety of models so you can have the time of your life on the water. Admired for its silhouette, amenities and value, Classic provides the style, performance and affordability you're looking for to create family memories of that last a lifetime.









## 2018 CLASSIC

A place of comfort and escape, the Classic is known by its unique silhouette and unparalleled quality and style. When you see the distinct, handcrafted design of this boat, you'll know why it's called "Classic."















### CLASSIC FEATURES
















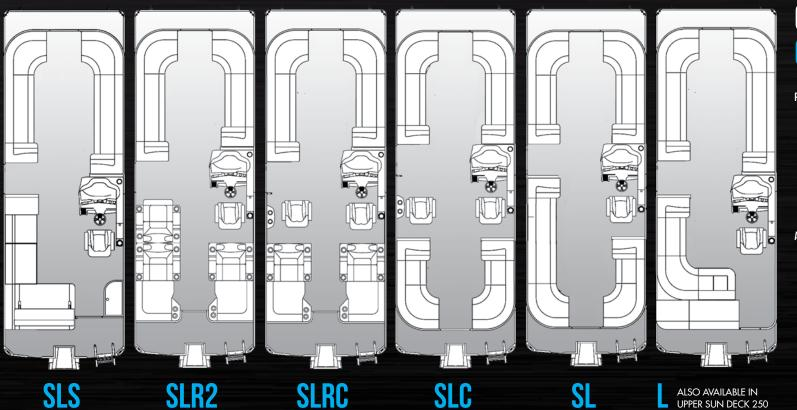
1 Drink holders with LED lighting. 2 Custom Classic fiberglass helm stand with windscreen. 3 Luxury seating with ample integrated storage. 4 Fender and line locker. 5 Custom fiberglass seat bases with integrated cooler boxes. 6 Fusion head unit with Bluetooth, Fusion Link app, USB/AUX and (6) 2-way, 200W, 6 3/4" Fusion speakers with Fusion 10", 400W subwoofer and Fusion 4-channel, 500W amplifier. 7 29" high back helm recliner with flip-up bolster. 8 Premium, plush hand-stitched upholstery.





#### FLOOR PLANS AND DIMENSIONS

	ZOU LALL MUDELOJ	ZUU (ALL MUDELA)	ZOU UPPEN SUN DEUN
LENGTH OVERALL	23'8"	25' 8"	25′ 8″
BEAM	8' 6"	8' 6"	8' 6"
PONTOON DIAMETER (2 TUBE) Pontoon diameter (3 Tube)	25" 25"/26"/25"	25" 25"/26"/25"	N/A 25"/26"/25"
MAX HP - STANDARD/CP2+ Max HP - CP3 (PWR)	115/150 400	115/150 400	N/A 400
MAX CAPACITY 2 PONTOONS Max Capacity 3 Pontoons	1,410/10 1,551/11	1,692/12 1,833/13	N/A 1,551/11
WEIGHT (APPROX) WITHOUT ENGINE	2,773-3,353	2,903-3,483	4,174



## CLASSIC COLOR PALETTE\*



# CALIBER



#### The Complete Experience

Caliber was designed to deliver the complete on-the-water experience. Loaded with comfort and amenities to allow for complete relaxation, Caliber has the ability to take it up a notch and indulge in your favorite watersports.









# 2018 CALIBER

What's your thing: Wakeboarding? Waterskiing? Caliber, with a fully integrated wakeboard arch, is designed to keep you going. Or, if you prefer the spectator side of the sport, there's plenty of room to just spread out and relax.















## CALIBER FEATURES
















1 Fusion head unit with Bluetooth, Fusion Link app, USB/AUX and (6) 2-way, 200W, 6 3/4" Fusion speakers with Fusion 10", 400W subwoofer and Fusion 4-channel, 500W amplifier. 2 Plush hand-stitched upholstery. 3 Ultimate wakeboard arch with integrated sport Bimini top and custom Fusion Crest logo tower speakers. 4 In-floor ski and wakeboard storage. 5 Custom Caliber fiberglass helm stand with windscreen and linked Fusion and SIMRAD/GPS multifunction display with NMEA network. 6 Deluxe "Junior Beast" aluminum ski tow bar. 7 Rotocast vented seat bases with integrated privacy curtain and frame. 8 Movable drink holders. 9 Color-coordinated fence panel with stainless-steel mesh accents and distinctive color-matched accent fiberglass body panel with backlit graphic. 10 Stainless-steel, telescoping four-step boarding ladder.

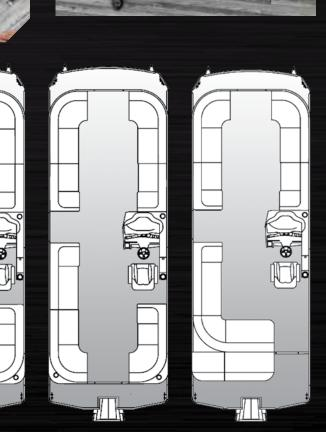


**SLRC** 

SLR2

SLC







### **CALIBER COLOR PALETTE\***

PRIMARY COLOR

ACCENT PANEL

Pacific Blue

Mantis Green

Stone Gray

Firecracker Orange

Steel

SPECIAL COLOR OPTION

All Black exterior with Black powder-coated deck trim and ski tow bar

### **FLOOR PLANS AND DIMENSIONS**

	230	250
LENGTH OVERALL	23'8"	25' 8"
BEAM	8' 6"	8' 6"
PONTOON DIAMETER (2 TUBE) Pontoon diameter (3 Tube)	25" 25"/26"/25"	25" 25"/26"/25"
MAX HP - STANDARD/CP2+ Max HP - CP3 (PWR)	115/150 400	115/150 400
MAX CAPACITY 2 PONTOONS Max Capacity 3 Pontoons	1,410/10 1,551/11	1,883/13 1,974/14
WEIGHT (APPROX) WITHOUT ENGINE	2,453-3,068	2,523-3,103

# CREST III



### The Versatile Choice

Crest Ill's versatility means you can design the perfect boat to match your lifestyle. Whatever your desire, relaxing with friends or enjoy the excitement of wakeboarding or waterskiing, Crest Ill can be tailored to suit your needs. No matter what you choose, every model is a masterpiece of form and function.









# 2018 CREST III

Simply put, Crest III is one of the best values on the water. We build the Crest III to the same high standards as our top-of-the-line pontoons, and, with a variety of configurations available, there's a Crest III model that's right for you.













## CREST III FEATURES





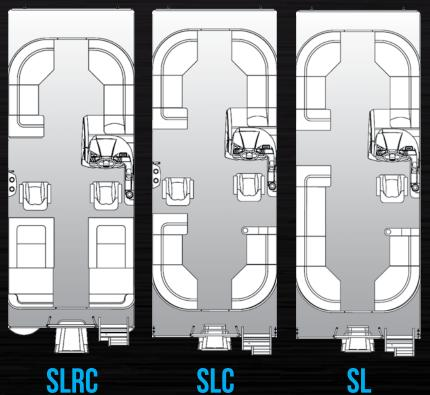






1 In-floor ski and wakeboard storage. 2 Rotocast, vented seat bases with ample integrated storage. 3 Fusion head unit with Bluetooth, Fusion Link app, USB/AUX and (4) 2-way, 200W, 6 3/4" Fusion speakers with LED speaker ring. 4 Custom Crest III fiberglass helm stand with windscreen, captain's cooled cup holder and tilt steering wheel assembly. 5 29" high back reclining, swiveling and sliding helm chair. 8 Luxury seating with movable drink holders. 9 SeaStar Optimus electronic power steering. 10 Deluxe "Junior Beast" aluminum ski tow bar.









### **CREST III COLOR PALETTE\***

PRIMARY COLOR Graphite White ACCENT PANEL\*\* Platinum

## **FLOOR PLANS AND DIMENSIONS**

	230 SLRC	230 SLC	230 SL
LENGTH OVERALL	23' 9"	23' 9"	23' 9"
BEAM	8' 6"	8' 6"	8' 6"
PONTOON DIAMETER (2 TUBE) PONTOON DIAMETER (3 TUBE)	25" 25"/26"/25"	25" 25"/26"/25"	25" 25"/26"/25"
MAX HP - STANDARD/CP2+ Max HP - CPT (Hydraulic)/CP3 (PWR)	115/150 250/400	115/150 250/400	115/150 250/400
MAX CAPACITY 2 PONTOONS MAX CAPACITY 3 PONTOONS	1,692/12 1,692/12	1,692/12 1,974/14	1,692/12 1,974/14
WEIGHT (APPROX) WITHOUT ENGINE	2,000-2,458	2,000-2,458	2,000-2,458

<sup>\*\*</sup>Accent Panel can also be matched to Primary Color.

# CRESTII



# An Outstanding Choice Crest II offers style and performance,

Crest II offers style and performance, along with the same attention to detail and versatility as our other models. No matter what your plans are on the water, you can design the interior to fit your lifestyle — whether you're out for a day of adventure, watersports or just simple relaxation.









# **2018 CREST II**

Since 1957, the Crest II has been the best value on the water. Take the whole family for a cruise, or find a favorite spot and turn up the volume on the audio system while enjoying a cold drink. However you enjoy spending the day, you'll enjoy it even more on a Crest II.















## CREST II FEATURES















1 Fusion head unit with Bluetooth, Fusion Link app, USB/AUX and (4) 2-way, 200W, 6 3/4" Fusion speakers with LED speaker ring.

2 Custom Crest II Fiberglass helm stand with windscreen. 3 Powder-coated deluxe "Junior Beast" aluminum ski tow bar. 4 26" mid back reclining helm seat. 5 Powder-coated Bimini top and boot with stainless-steel, quick-release hardware. 6 Integrated drink holders. 7 Multiple seating configurations available. 8 Custom seat bases with integrated storage and courtesy lighting. 9 4" flip-up stainless-steel flip up cleats. 10 Premium,

plush hand-stitched upholstery.





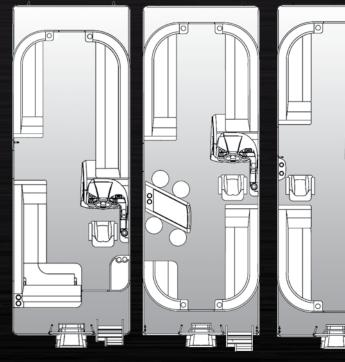


### **CREST II COLOR PALETTE**\*



\*\*Accent Panel can also be matched to Primary Color.

	Available in L Group Only	าวก	050
The state of the s	210	230	250
LENGTH OVERALL	21' 9"	23' 9"	25' 9"
BEAM	8' 6"	8' 6"	8' 6"
PONTOON DIAMETER	25"	25"	25"
MAX HP - STANDARD/CP2+ MAX HP - CPT (HYDRAULIC)/CPT (PWR)	115/150 150/250	115/150 150/250	115/150 150/250
MAX CAPACITY STANDARD/CP2+ MAX CAPACITY CPT	1 .	1,511/11 1,511/11	-
WEIGHT (APPROX) WITHOUT ENGINE	1,905- 2,363	2,000- 2,458	2,100- 2,558





SLS







# CREST



# Simply Amazing Everything Crest stands for is embodied

Everything Crest stands for is embodied in the Crest I – craftsmanship, technology and durability. It's all there — best-in-class seating, a deluxe audio system and the same level of craftsmanship you've come to expect from Crest. There's nothing "entry level" about the Crest I.









# 2018 CREST 1

Simple and superior don't often define the same product, but the Crest I is an undeniable exception. From the bow to the stern, and everything in between, Crest I is built with a high standard of excellence — making it top in its class. Plenty of configuration and styling options only add to its desirability.














## CREST | FEATURES













1 Integrated storage in seat bases. 2 7-ply Marine-grade plywood and deluxe polyvinyl flooring. 3 Strategically placed drink holders throughout. 4 Custom Crest I fiberglass helm stand with windscreen, captain's cooled drink holder, tilt steering wheel assembly and SeaStar Xtreme Hydraulic steering. 5 Fusion head unit with Multi-Zone Technology with Bluetooth and (4) 150W – 6" Fusion speakers. 6 Aluminum seat bases with integrated privacy curtain and frame. 7 Bow filler seat. 8 26" mid back sliding/swiveling helm chair.



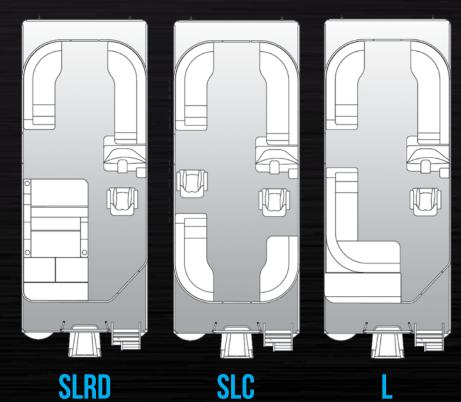


### **CREST I COLOR PALETTE\***




## **FLOOR PLANS AND DIMENSIONS**


	200 L	220 (ALL MODELS)
LENGTH OVERALL	21'5"	23' 5"
BEAM	8' 6"	8' 6"
PONTOON DIAMETER	25"	25"
MAX HP - STANDARD/CP2+ Max HP - CPT (Hydraulic)	115 150	1 15/150 150
MAX CAPACITY 2 PONTOONS MAX CAPACITY 3 PONTOONS	1,410/10 1,410/10	1,551/11
WEIGHT (APPROX) WITHOUT ENGINE	2,010-2,468	2,106-2,562



## CREST I FISH FEATURES













1 Integrated livewells. 2 Fusion head unit with Bluetooth, Fusion Link app, USB/AUX and (4) 2-way, 200W, 6 3/4" Fusion speakers with LED speaker ring. 3 Fishing chairs located fore and aft (based on model). 4 Lowrance GPS/Fish Finder. 5 Aluminum seat bases with built-in drink holders. 6 26" mid back sliding/swiveling helm chair. 7 Custom Crest I fiberglass helm stand with windscreen, captain's cooled drink holder, tilt steering wheel assembly and SeaStar Xtreme Hydraulic steering. 8 Built-in tackle boxes. 9 Bimini top and boot with stainless-steel, quick-release hardware. 10 Built-in rod holders.








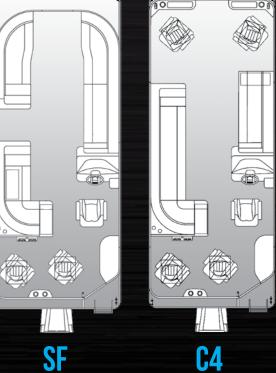
### **CREST I COLOR PALETTE\***











## FLOOR PLANS AND DIMENSIONS

	200 SF	220 SF	200 C4	220 C4
LENGTH OVERALL	21' 5"	23' 5"	21' 5"	23' 5"
BEAM	8' 6"	8' 6"	8' 6"	8' 6"
PONTOON DIAMETER	25"	25"	25"	25"
MAX HP - STANDARD/CP2+ Max HP - CPT (Hydraulic)	115 150	115/150 150	115 150	115/150 150
MAX CAPACITY 2 PONTOONS MAX CAPACITY 3 PONTOONS	1,410/10 1,551/11	1,692/12 2,115/15	1,410/10 1,692/12	1,692/12 2.256/16
WEIGHT (APPROX) WITHOUT ENGINE	2,100-2,468	2,106-2,562	2,010-2,468	2,106-2,562

Steel

# CALYPSO



## A Breakthrough Arrives

The Crest Calypso is unlike anything else you've seen in a pontoon. With its clean, sculpted lines and fiberglass exterior construction, Calypso sets a new standard for what a pontoon boat can be.







# 2018 CALYPSO

Leading the way is what we do at Crest. Calypso is no exception, as it is the first 19' boat of its kind. With a full fiberglass exterior, coupled with the added performance of the Crest two-tube or CPT triple-tube chassis, you are sure to get plenty of looks, as well as a smooth, dry ride, with great performance and handling.















## CALYPSO FEATURES











- 1 Reinforced fiberglass seat base construction with privacy curtain and frame. 2 Custom Calypso fiberglass helm with windscreen and tilt steering wheel assembly and SeaStar Hydraulic power steering and Fusion head unit, (6) 150W Fusion speakers with Fusion subwoofer and Fusion amplifier.
- 3 Seat bases with integrated storage. 4 Gelcoat accent color-matched table 5 Generous seating with seven built-in drink holders with LED lighting.
- 6 Rear-facing bench, Bimini top and boot with stainless-steel, quick-release hardware, stainless-steel 4-step ladder. 7 Glovebox. 8 Captain's cooled drink holder. 9 23" swiveling helm chair with flip-up bolster.







## **CALYPSO COLOR PALETTE\***

PRIMARY COLOR

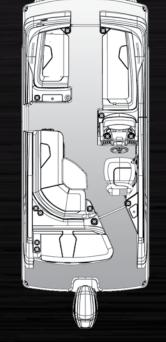
White

ACCENT PANEL

## **FLOOR PLANS AND DIMENSIONS**

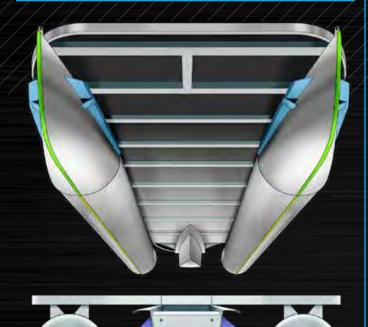
	190	190 CPT
LENGTH OVERALL	20' 6"	20' 6"
BEAM	8'	8'6"
PONTOON DIAMETER	25"	25"
MAX HP (CPT W/ HYDRAULIC STEERING)	115	150
MAX CAPACITY	1,269/9	1,410/10
WEIGHT (APPROX) WITHOUT ENGINE	2,025	2,458





190/190 CPT

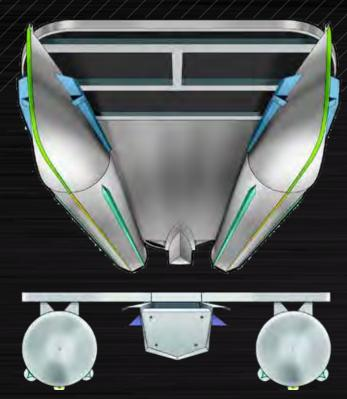
### STANDARD 2 TUBE



# AVAILABLE ON CREST I, CREST III CALIBER, CLASSIC AND CALYPSO

- Large 25" diameter tubes
- 4 chambers for added strength, durability, flotation and safety
- Exclusive extruded 5/8" keel
- .100" thick aluminum 48" nose cone on all outside tubes
- .125" thick aluminum end caps
- 25-gallon fuel tank
- 20" transom height

### **CP2 PERFORMANCE**



### AVAILABLE ON

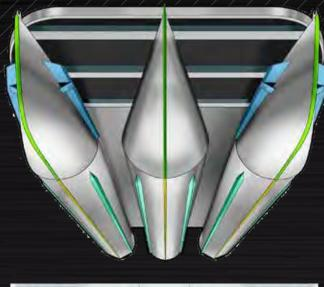
## CREST I, CREST II, CREST III CALIBER, CLASSIC AND CALYPSO

- Large 25" diameter tubes
- 4 chambers for added strength, durability, flotation and safety
- Exclusive extruded 5/8" keel
- .100" thick aluminum 48" nose cone on all outside tubes
- .125" thick aluminum end caps
- Aluminum underskin

#### **CP2+ PERFORMANCE**

- Includes SeaStar Hydraulic steering
- 25-gallon fuel tank
- 20" transom height

### **CPT PERFORMANCE**





## AVAILABLE ON CREST II, CREST III AND CALYPSO

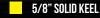
- 2 25" diameter outside tubes with lifting strakes, and a third 25" diameter center tube with 2 performance lifting strakes
- 4 chambers for added strength, durability, flotation and safety
- Exclusive extruded 5/8" keel
- .100" thick aluminum 48" nose cone on all outside tubes
- .125" thick aluminum end caps
- Aluminum underskin
- Ski tow bar
- Includes SeaStar Hydraulic steering
- Non-integrated transom
- 26-gallon fuel tank
- 20" transom height















IN-FLOOR SKI STORAGE

### **HULL DESIGN BENEFITS**

#### OPTIONAL ON:

Caliber Crest III

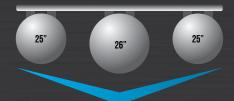


Caribbean Continental Savannah



After hundreds of hours of testing different tube shapes, transom heights and chassis configurations, our nautical engineers have created the new and improved CP3 hull for 2018.

- 25" outer tubes coupled with a larger and lower 26" center tube. This acts like a "vee hull" for unmatched ride quality and performance.\*
- Best-in-class top speed, handling and all-around performance.
- SeaStar Optimus Electronic Power Steering as standard equipment — precise, effortless steering with zero torque.





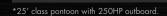
Crest I Crest III Crest I Fish Calypso

Competitors use a partial length, "cheater" or "sport" center tube. This inferior tube creates underdeck water turbulence and cavitation, which greatly reduces ride quality, speed and performance.




Crest CPT features a full-length center tube. This tube allows for clean water flow to the prop which greatly increases ride quality, speed, handling and performance.





### **CP3 PERFORMANCE**






### AVAII ABIF ON

### CREST III, CALIBER, CLASSIC, CARIBBEAN, **CONTINENTAL AND SAVANNAH**

- 2 25" diameter outside tubes with lifting strakes, and a third 26" diameter center tube with 2 performance lifting strakes
- 4 chambers for added strength, durability, flotation and safety
- Exclusive extruded 5/8" keel
- .100" thick aluminum 54" nose cone
- .125" thick aluminum end caps
- Aluminum underskin
- Ski tow bar
- Includes SeaStar Optimus EPS
- Integrated transom
- 52-gallon fuel tank
- In-floor storage standard on Caribbean, Continental and Savannah; optional on Crest III, Caliber and Classic
- 20" transom height

### **CP3 NX PERFORMANCE**





### AVAII ABIF ON **CONTINENTAL NX**

- 26" diameter tubes with dual performance lifting strakes on
- 4 chambers for added strength, durability, flotation and safety
- Exclusive extruded 5/8" keel
- .100" thick aluminum 54" nose cone
- .125" thick aluminum end caps
- Aluminum underskin
- Ski tow bar
- Includes SeaStar Optimus EPS
- Integrated transom
- Standard in-floor storage
- 120-gallon fuel tank
- 25" transom height on twin engine



# SPECIFICATIONS

_	
_	C
PANE	5
ENGE	
	-
	RE FB
	~~
_	. =
	. 14
9	
	5
	4

**CANVAS, BIMINI & HARDWARE** 

**AUDIO & ELECTRONICS** 

	SAVANNAH	CONTINENTAL	CONTINENTAL NX	CARIBBEAN	<b>CLASSIC</b>
.04" Thick Aluminum Exterior Accent Color "Rattle Free" Fence Panel	S	S	S	S	S
.04" Thick Aluminum Exterior Primary Color "Rattle Free" Fence Panel	S	S	S	S	S
Color-Matched Fiberglass Body Panel with Back Lighting	NA	NA	NA	NA	NA
Docking Lights - Fence Mounted	NA	NA	NA	NA	NA
Docking Lights - Fiberglass Fence Mounted LED	S	S	S	S	S
Full-Length Stainless-Steel Gate Hinge (400 lb. capacity)	S	S	S	S	S
Gate - Port side XL Wide (22' Crest I, or all 25' Models) (must w/PSBG on CII)	NA	NA	NA	NA	NA
Lift and Lock, 90° Angle Safety Gates	S	S	S	S	S
1.25" Powder Coated, Square-Ribbed Aluminum Extrusion Fence Rail with 1" Extrusion "D" Rail Accents	S	S	S	S	S
Powder Coated Fence Rail - Heavy Duty, Hammer Texture	S	S	S	S	S
Rail Deck Spacers	S	S	S	S	S
Stainless-steel Mesh Fence Panel Accents	S	S	S	S	S
UV-Resistant, High-Gloss, Two-Tone Gelcoated Seat Bases and Exterior	NA	NA	NA	NA	NA
3/16" FRP Construction Seat Bases and Above Deck Structure	NA	NA	NA	NA	NA
1.25" Powder Coated, Square-Ribbed Aluminum Extrusion Bimini Frame With Adjust. Support Legs and Trailering Struts	S	S	S	S	S
1.25" Powder Coated, Square-Ribbed Aluminum Extrusion Bimini Frame With Interior LED Lighting (10')	NA	NA	NA	S	0
1.25" Round Aluminum Bimini Frame	NA	S	S	NA	NA
1.25" Square-Ribbed Aluminum Extrusion Bimini Frame With Adjustable Support Legs and Trailering Struts	NA	NA	NA	NA	NA
1.25" Square-Ribbed Aluminum Extrusion Bimini Top with Interior LED Lighting	NA	NA	NA	S	0
Bimini Top - Additional 7' in Bow	NA	NA	NA	NA	0
Bow Bimini (Available on 230 & 250 models)	NA	NA	NA	0	0
Cockpit Full Enclosure with Eisenglass	NA	STD	STD	NA	NA
Mooring Cover	S	NA	NA	S	S
Power Electric Bimini Top - 10' Coverage	S	NA	NA	0	0
Quick-Release Hardware	S	S	S	S	S
Flip-Up Stainless-Steel Cleats	S	S	S	S	S
Stainless-Steel Fasteners	S	S	S	S	S
Two-Piece Mooring Cover	NA	S	S	NA	NA
Audio System: Fusion MS-BB300R Head Unit, (6) Fusion MS-FR6520 6 3/4", Fusion MS-FR6520 10" subwoofer and	C	N.1.4	NIA	6	NIA
FM504 Amplifier	S	NA	NA	S	NA
Audio System: Fusion MS-BB300R Head Unit, (8) Fusion MS-FR6520 6 3/4", Fusion MS-FR6520 10" subwoofer and MS-DA51600 1600W Amplifier	0	NA	NA	0	NA
Audio System: Fusion MS-RA205 Head Unit with Multi-Zone Technology with Bluetooth and (4) 150W - 6" Fusion speakers	NA	NA	NA	NA	NA
Audio System: Fusion MS-RA70N Head Unit with Bluetooth, Fusion Link App, USB/AUX and (4) 2-way, 200W, 6 3/4" Fusion speakers with LED Speaker Ring	NA	NA	NA	NA	S
Audio System: PREMIUM - Fusion MS-RAZON Head Unit with Bluetooth, Fusion Link App, USB/AUX and (6) 2-way, 200W, 6 3/4" Fusion speakers with Fusion MS-FR6520 10", 400W subwoofer and Fusion FM504, 4-channel, 500W Amplifier	NA	S	S	NA	0
Audio System: ULTRA PREMIUM - Fusion MS-RA70N Head Unit with Bluetooth, Fusion Link App, USB/AUX and (8) Fusion SG-FL65SPC 6 1/2", 230W LED speakers with Fusion SG-SL10SPC 10" 450W LED subwoofer and Fusion MS-DA51600 1600W, 5-channel Amplifier	NA	0	0	NA	NA
Audio System: ULTRA PREMIUM ARCH - Fusion MS-RA70N Head Unit with Bluetooth, Fusion Link App, USB/AUX and (8) Fusion SG-FL65SPC 6 1/2", 230W LED speakers with Fusion SG-SL10SPC 10" 450W LED subwoofer, Fusion MS-DA51600 1600W, 5-channel Amplifier and Fusion MS-AM402 400W with (2) Fusion SG-FL65SPC Crest Logo'd Speaker Cans	NA	NA	NA	NA	NA

S - STANDARD O - OPTIONAL NA - NOT AVAILABLE

		CALIBER	CREST III	CREST II	CREST I FISH	CREST I	CALYPSO
	.04" Thick Aluminum Exterior Accent Color "Rattle Free" Fence Panel	S	S	S	0	0	NA /
	.04" Thick Aluminum Exterior Primary Color "Rattle Free" Fence Panel	S	S	S	S	S	NA /
	Color -Matched Fiberglass Body Panel with Back Lighting	S	NA	NA	NA	NA	NA
ᇳ	Docking Lights - Fence Mounted	S	NA	S	0	0	NA
AN	Docking Lights - Fiberglass Fence Mounted LED	NA	S	NA	NA	NA	0
E P	Full-Length Stainless-Steel Gate Hinge (400 lb. capacity)	S	S	S	S	S	S
	Gate - Port side XL Wide (22' Crest I, or all 25' Models) (must w/PSBG on CII)	NA	NA	0	NA	NA	NA
E E	Lift and Lock, 90° Angle Safety Gates	S	S	S	S	S	S
5, E	1.25" Powder Coated, Square-Ribbed Aluminum Extrusion Fence Rail with 1" Extrusion "D" Rail Accents	S	S	S	S	S	NA
	Powder Coated Fence Rail - Heavy Duty, Hammer Texture	S	S	S	S	S	NA
RAILING, FENCE PANEL And Fiberglass	Rail Deck Spacers	S	S	S	S	S	NA
	Stainless-steel Mesh Fence Panel Accents	S	S	NA	NA	NA	NA
	UV-Resistant, High-Gloss, Two-Tone Gelcoated Seat Bases and Exterior	NA	NA	NA	NA	NA	S
	3/16" FRP Construction Seat Bases and Above Deck Structure	NA	NA	NA	NA	NA	S
	1.25" Powder Coated, Square-Ribbed Aluminum Extrusion Bimini Frame With Adjust. Support Legs and Trailering Struts	S	S	0	NA	NA	NA
	1.25" Powder Coated, Square-Ribbed Aluminum Extrusion Bimini Frame With Interior LED Lighting (10')	NA NA	NA	NA NA	NA	NA	NA NA
띭	1.25" Round Aluminum Bimini Frame	NA NA	NA NA	NA NA	NA NA	NA	NA
M	1.25" Square-Ribbed Aluminum Extrusion Bimini Frame With Adjustable Support Legs and Trailering Struts	NA	NA	S	S	S	S
ē	1.25" Square-Ribbed Aluminum Extrusion Bimini Top with Interior LED Lighting	NA	NA	NA	NA	NA	NA
¥	Bimini Top - Additional 7' in Bow	0	NA	0	NA	NA	NA
<b></b>	Bow Bimini (Available on 230 & 250 models)	0	NA	NA	NA	NA	NA
CANVAS, BIMINI & HARDWARE	Cockpit Full Enclosure with Eisenglass	NA	NA	NA NA	NA	NA	NA
	Mooring Cover	S	S	S	S	S	S
S,	Power Electric Bimini Top - 10' Coverage	NA	0	0	NA	NA	NA
≦	Quick-Release Hardware	S	S	S	S	S	S
AN.	Flip-Up Stainless-Steel Cleats	S	S	S	S	S	S
	Stainless-Steel Fasteners	S	S	S	S	S	S
	Two-Piece Mooring Cover	NA	NA	NA	NA	NA	NA
	A 16 C						
	Audio System: Fusion MS-BB300R Head Unit, (6) Fusion MS-FR6520 6 3/4", Fusion MS-FR6520 10" subwoofer and FM504 Amplifier	NA	NA	NA	NA	NA	NA
	Audio System: Fusion MS-BB300R Head Unit, (8) Fusion MS-FR6520 6 3/4", Fusion MS-FR6520 10" subwoofer and MS-DA51600 1600W Amplifier	NA	NA	NA	NA	NA	NA
AUDIO & ELECTRONICS	Audio System: Fusion MS-RÅ55 Head Unit with Multi-Zone Technology with Bluetooth and (4) 150W - 6" Fusion speakers	NA	S	S	S	S	S
	Audio System: Fusion MS-RA70N Head Unit with Bluetooth, Fusion Link App, USB/AUX and [4] 2-way, 200W,	S	0	0	0	0	NA
Ė	6 3/4" Fusion speakers with LED Speaker Ring	J	O	O	0	0	INA
9	Audio System: PREMIUM - Fusion MS-RA70N Head Unit with Bluetooth, Fusion Link App, USB/AUX and (6) 2-way, 200W, 6 3/4" Fusion speakers with Fusion MS-FR6520 10", 400W subwoofer and Fusion FM504, 4-channel,	0	NA	NA	NA	NA	0
35 135	500W Amplifier						
음	Audio System: ULTRA PREMIUM - Fusion MS-RA70N Head Unit with Bluetooth, Fusion Link App, USB/AUX and (8) Fusion SG-FL65SPC 6 1/2", 230W LED speakers with Fusion SG-SL10SPC 10" 450W LED subwoofer and Fusion	NA	NA	NA	NA	NA	NA
<b> </b>	MS-DA51600 1600W, 5-channel Amplifier	INA	INA	INA	INA	INA	INA
	Audio System: ULTRA PREMIUM ARCH - Fusion MS-RA70N Head Unit with Bluetooth, Fusion Link App, USB/AUX and						
	(8) Fusion SG-FL65SPC 6 1/2", 230W LED speakers with Fusion SG-SL10SPC 10" 450W LED subwoofer, Fusion MS-DA51600 1600W, 5-channel Amplifier and Fusion MS-AM402 400W with (2) Fusion SG-FL65SPC	0	NA	NA	NA	NA	NA
	Crest Logo'd Speaker Cans						

S-STANDARD O-OPTIONAL NA-NOT AVAILABLE

## **SPECIFICATIONS**

	SAVANNAH	CONTINENTAL	CONTINENTAL NX	CARIBBEAN	<b>CLASSIC</b>
.08" Thick Aluminum Pontoon Tubes	S	S	S	S	\$
.100 Thick Aluminum "M" Brackets (64", 51" & 27")	S	S	S	S	S
.19" Thick Aluminum, 3 sided ("C" Channel) Cross Members with Variable 15" on Center Spacing and Transom Box Beam (2-tube)	NA	NA	NA	NA	NA
.25" Thick Aluminum, 4-sided (Box Beam Channel) Cross Members with Variable 15" on Center Spacing (2 tube)	NA	NA	NA	NA	S
.25" Thick Extruded Aluminum, 4-sided Box Beam Channel Cross members with Variable 15" on Center Spacing (CPT & CP3)	S	S	S	S	S
1.25" Aluminum Extrusion and PermaPanel Constructed Furniture with Pass-Thru, Continuous Ventilation Storage	NA	NA	NA	NA	NA
25" Diameter Round, .08 Thick Aluminum Tubes (Standard 2 Tube, CP2, CP2+ and CPT)	NA	NA	NA	NA	S
25"/26"/25" Diameter Round, .16 Thick Aluminum Center Tubes (CP3) (last 10')	S	S	S	S	0
3/4" - 7-Ply Marine-Grade Decking	S	S	S	S	S
5/8" Solid Aluminum Extruded Full Keel	S	S	S	S	S
Boarding Ladder - 4-Step - Aluminum - Folding	NA	NA	NA	NA	NA
Boarding Ladder - 4-Step - Stainless-steel - Telescoping	S	S	S	S	S
Fiberglass seat bases	S	S	S	S	S
Bow Filler Seat/Cushion	NA	0	0	0	0
Standard 2-Tube, 25" Diameter Round Tubes with Integrated 25 Gallon Fuel Tank	NA	NA	NA	NA	S
CP2 Performance - (2) 25" Round Tubes, Aluminum Underskin, Lifting Strakes with Integrated 25-Gallon Fuel Tank	NA	NA	NA	NA	NA
CP2+ Performance - (2) 25" Round Tubes, Aluminum Underskin, Lifting Strakes. SeaStar Hydraulic Steering and 25-Gallon Fuel Tank	NA	NA	NA	NA	0
CP3 NX Performance (3) 26" Round Tubes, Aluminum Underskin, Lifting Strakes, Electronic Power Steering, Dual Battery Switch and Battery Boxes, Battery Charger, Deluxe Aluminum "Beast" Ski Tow Bar, Integrated Transom and 120-Gallon Fuel Tank (Twin Engine)	NA	NA	NA	NA	NA
CP3 Performance (2) 25" Round Tubes, (1) 26" Round Center Tube, Aluminum Underskin, Lifting Strakes, Electronic Power Steering, Dual Battery Switch and Battery Boxes, Battery Charger, Deluxe Aluminum "Junior Beast" Ski Tow Bar, Integrated Transom and 52-Gallon Fuel Tank	S	S	S	0	0
CPT (3) 25" Round Tubes, Aluminum Underskin, Lifting Strakes, SeaStar Hydraulic Steering, Stainless-steel Ski Tow Bar (Turbo Swing Ski Tow on Crest I Fish) and 26-Gallon Fuel Tank	NA	NA	NA	NA	NA
Structural Bulkheads with 4 Chambers	S	S	S	S	S
Gate Stops	S	S	S	S	S
In Floor Ski Storage on CP3	0	0	0	0	0
Motor Mount - Direct Fill Fuel Tank (2 Tube and CPT)	NA	NA	NA	NA	S
Nose Cone (48") 100 Thick Aluminum	NA	NA	NA	NA	NA
Nose Cone (54") 100 Thick Aluminum	S	S	S	S	S
Polished Aluminum Stern Corner Casting with Stainless-steel Cleats	S	S	S	S	NA
Powder Coated Deck Trim	0	0	0	0	0
Ribbed Aluminum Under Deck Skirting	S	S	S	S	S
SeaCure Deck Construction - (CP3) Thru-Bolted and Tech-Screwed	S	S	S	S	0
SeaCure Deck Construction - (Std. 2-Tube, CP2, CP2+ and CPT) Thru-Bolted and/or Tech Screwed (Deck and/or Rail)	NA	NA	NA	NA	NA
SeaCure Luxury Deck Construction - (CP3) Thru-Bolted and Tech-Screwed With Unibody Substructure	S	S	S	S	0
Ski Tow Bar - Junior Beast Aluminum	S	S	S	S	0
Ski Tow Bar - Junior Beast Powder Coated Aluminum	0	0	0	0	0
Ski Tow Bar - Stainless-steel	NA	NA	NA	NA	NA
Ski Tow Bar - Turbo Swing	NA	NA	NA	NA	NA
Stainless-steel Rub Rail Insert	S	0	0	0	0
UnderDeck LED Lighting	0	0	0	0	0

S-STANDARD O-OPTIONAL NA-NOT AVAILABLE



	CALIBER	CREST III	CREST II	CREST I FISH	CREST 1	CALYPSO
.08" Thick Aluminum Pontoon Tubes	S	S	S	S	S	S
.100 Thick Aluminum "M" Brackets (64", 51" & 27")	S	S	S	S	S	S
.19" Thick Aluminum, 3 sided ("C" Channel) Cross Members with Variable 15" on Center Spacing and Transom Box Beam (2-tube)	S	S	S	S	S	S
.25" Thick Aluminum, 4-sided (Box Beam Channel) Cross Members with Variable 1.5" on Center Spacing (2 tube)	NA	NA	NA	NA	NA	NA
.25" Thick Extruded Aluminum, 4-sided Box Beam Channel Cross members with Variable 15" on Center Spacing (CPT & CP3)	S	S	S	S	S	NA
1.25" Aluminum Extrusion and PermaPanel Constructed Furniture with Pass-Thru, Continuous Ventilation Storage	NA	NA	S	S	S	NA
25" Diameter Round, .08 Thick Aluminum Tubes (Standard 2 Tube, CP2, CP2+ and CPT)	S	S	S	S	S	S
25"/26"/25" Diameter Round, .16 Thick Aluminum Center Tubes (CP3) (last 10')	0	0	NA	NA	NA	NA
3/4" - 7-Ply Marine-Grade Decking	S	S	S	S	S	S
5/8" Solid Aluminum Extruded Full Keel	S	S	S	S	S	S
Boarding Ladder - 4-Step - Aluminum - Folding	NA	NA	NA	S	S	NA
Boarding Ladder - 4-Step - Stainless-steel - Telescoping	S	S	S	NA	NA	S
Fiberglass seat bases	NA	NA	NA	NA	NA	S
Bow Filler Seat/Cushion	0	0	0	NA	0	NA
Standard 2-Tube, 25" Diameter Round Tubes with Integrated 28 Gallon Fuel Tank	S	S	S	S	S	S
CP2 Performance - (2) 25" Round Tubes, Aluminum Underskin, Lifting Strakes with Integrated 25-Gallon Fuel Tank	NA	NA	0	0	0	0
CP2+ Performance - (2) 25" Round Tubes, Aluminum Underskin, Lifting Strakes. SeaStar Hydraulic Steering and 25-Gallon Fuel Tank	0	0	NA	NA	NA	0
CP3 NX Performance (3) 26" Round Tubes, Aluminum Underskin, Lifting Strakes, Electronic Power Steering, Dual Battery Switch and Battery Boxes, Battery Charger, Deluxe Aluminum "Beast" Ski Tow Bar, Integrated Transom and 120-Gallon Fuel Tank (Twin Engine)	NA	NA	NA	NA	NA	NA
CP3 Performance (2) 25" Round Tubes, (1) 26" Round Center Tube, Aluminum Underskin, Lifting Strakes, Electronic Power Steering, Dual Battery Switch and Battery Boxes, Battery Charger, Deluxe Aluminum "Junior Beast" Ski Tow Bar, Integrated Transom and 52-Gallon Fuel Tank	0	0	NA	NA	NA	NA
CPT (3) 25" Round Tubes, Aluminum Underskin, Lifting Strakes, SeaStar Hydraulic Steering, Stainless-steel Ski Tow Bar (Turbo Swing Ski Tow on Crest I Fish) and 26-Gallon Fuel Tank	NA	0	0	0	0	0
Sealed Structural Bulkheads with 4 Chambers	S	S	S	S	S	S
Gate Stops	S	S	S	S	S	S
In Floor Ski Storage on CP3	0	0	NA	NA	NA	NA
Motor Mount - Direct Fill Fuel Tank (2 Tube and CPT)	S	S	S	S	S	S
Nose Cone (48") 100 Thick Aluminum	NA	S	S	S	S	S
Nose Cone (54") 100 Thick Aluminum	S	NA	NA	NA	NA	NA
Polished Aluminum Stern Corner Casting with Stainless-steel Cleats	NA	NA	NA	NA	NA	NA
Powder Coated Deck Trim	O (Blackout Pkg.)	NA	NA	NA	NA	NA
Ribbed Aluminum Under Deck Skirting	S	S	S	S	S	S
SeaCure Deck Construction - (CP3) Thru-Bolted and Tech-Screwed	0	0	NA	NA	NA	NA
SeaCure Deck Construction - (Std. 2-Tube, CP2, CP2+ and CPT) Thru-Bolted and/or Tech Screwed (Deck and/or Rail)	NA	S	S	S	S	S
SeaCure Luxury Deck Construction - (CP3) Thru-Bolted and Tech-Screwed With Unibody Substructure	0	0	NA	NA	NA	NA
Ski Tow Bar - Junior Beast Aluminum	0	0	0	NA	NA	NA
Ski Tow Bar - Junior Beast Powder Coated Aluminum	0	0	0	NA	NA	NA
Ski Tow Bar - Stainless-steel	NA	NA	0	NA	0	NA
Ski Tow Bar - Turbo Swing	NA	NA	NA	0	NA	0
Stainless-steel Rub Rail Insert	0	NA	NA	NA	NA	NA
UnderDeck LED Lighting	0	0	0	NA	NA	NA

# SPECIFICATIONS

	SAVANNAH	CONTINENTAL	CONTINENTAL NX	CARIBBEAN	<b>CLASSIC</b>
23" Flip-up Bolster, Swiveling Helm Chair w/o Arm Rests	NA	NA	NA	NA	NA /
23" Non-Recliner, Swiveling Helm Chair with Arm Rests	NA	NA	NA	NA	NA
26" Mid Back Swiveling, Sliding and Reclining Helm Chair with Arm Rests (x2 for SLC)	NA	NA	NA	NA	NA
29" High Back King Wide Reclining, Swiveling and Sliding Helm Chair	0	0	0	0	0
29" High Back Reclining, Swiveling and Sliding Helm Chair	NA	NA	NA	NA	NA
29" High Back Reclining, Swiveling and Sliding Helm Chair with Flip-up Bolster	S	S	S	S	S
Aluminum Billet Dash and Switch Panel	S	0	0	0	0
Captain's Cooled Cup Holder	S	S	S	S	S
Depth Finder - 2" Round Gauge	NA	NA	NA	NA	NA
Fiberglass Dual Helm	NA	S	S	NA	NA
Fiberglass Helm with Windscreen	S	S	S	S	S
Gauge Panel - Fuel, Tachometer, Trim and Volt	S	S	S	S	S
Gauges - Hour Meter	NA	NA	NA	NA	S
GPS/Sonar/Fish Finder - Lowrance	NA	NA	NA	NA	NA
GPS/Sonar/Fish Finder - SIMRAD	S	S	S	S	S
SeaStar Optimus Electronic Power Steering	S	S	S	S	0
Steering - Power Assisted	0	0	0	0	0
Steering - Sea Star Hydraulic	NA	NA	NA	NA	NA
Steering - SeaStar Extreme	NA	NA	NA	NA	S
Tilt Steering Wheel	S	S	S	S	S
Windshield, Taylormade, Full Height Wrap Around, Walkthrough Windshield	NA	S	S	NA	NA
Changing Room with Privacy Curtain and Frame	S	S	S	S	S
Cooler/Ottoman - Fiberglass	0	0	0	0	0
Cup Holders - Movable (2)	0	0	0	0	0
Fiberglass Seat Bases	S	S	S	S	S
Fishing Seats - 26" Mid Back Deluxe - Stern	NA	NA	NA	NA	NA
Fishing Seats - 26" Mid Back Deluxe - Stern & Bow	NA	NA	NA	NA	NA
Fishing Seats - Stern	NA	NA	NA	NA	NA
Fishing Seats - Stern & Bow	NA	NA	NA	NA	NA
Floor Covering - Luxury Polyvinyl or SeaGrass	S	S	S	S	S
Floor Covering - Polyvinyl	NA	NA	NA	NA	NA
Furniture Vinyl - 30 oz., Marine Grade, Hi-Loft Soft, Durable, Expanded Back Vinyl Feat. PermaGuard Stain Protection	NA	NA	NA	NA	S
Drink holders with LED lighting	0	0	0	0	0
Port side Bow Group (only on 250 Models only - Privacy / Changing Room NA w/this option)	NA	NA	NA	NA	0
Rotocast, Vented Seat Bases	NA	NA	NA	NA	NA
Stern Starboard Entertainment Center with Sink and Potable Water Tank (CS Only)	NA	NA	S	NA	NA
Table	S	S	S	S	S
FRP Table - Gelcoat Accent Color Matched	NA	NA	NA	NA	NA
SLE Mid-ship bar stools. (4) on 250 Models, (3) on 230 Models	NA	NA	NA	NA	NA
USCG Compliant Stainless-Steel Hand Holds	NA	NA	NA	NA	NA

S-STANDARD O-OPTIONAL NA-NOT AVAILABLE

FURNITURE AND INTERIOR

2018 COLLECTION

		CALIBER	CREST III /	CREST/II /	CRÉST I FISH	CREST (	CALYPSO
	23" Flip-up Bolster, Swiveling Helm Chair w/o Arm Rests	NA	NA	NA	NA	NA	S
	23" Non-Recliner, Swiveling Helm Chair with Arm Rests	NA	NA	NA	S	S	NA
	26" Mid Back Swiveling, Sliding and Reclining Helm Chair with Arm Rests (x2 for SLC)	NA	NA	S	0	0	NA
	29" High Back King Wide Reclining, Swiveling and Sliding Helm Chair	NA	NA	NA	NA	NA	NA
	29" High Back Reclining, Swiveling and Sliding Helm Chair	S	S	0	NA	NA	NA
	29" High Back Reclining, Swiveling and Sliding Helm Chair with Flip-up Bolster	NA	NA	NA	NA	NA	NA
	Aluminum Billet Dash and Switch Panel	0	NA	NA	NA	NA	NA
	Captain's Cooled Cup Holder	S	S	S	S	S	S
	Depth Finder - 2" Round Gauge	NA	0	0	0	0	0
<b>&gt;</b>	Fiberglass Dual Helm	NA	NA	NA	NA	NA	NA
HELM	Fiberglass Helm with Windscreen	S	S	S	S	S	S
王	Gauge Panel - Fuel, Tachometer, Trim and Volt	S	S	S	S	S	S
	Gauges - Hour Meter	NA	0	0	0	0	0
	GPS/Sonar/Fish Finder - Lowrance	NA	0	0	0	0	0
	GPS/Sonar/Fish Finder - SIMRAD	S	NA	NA	NA	NA	NA
	SeaStar Optimus Electronic Power Steering	0	0	NA	NA	NAN	NA
	Steering - Power Assisted	0	0	0	0	0	0
	Steering - Sea Star Hydraulic	0	0	0	0	0	0
	Steering - SeaStar Extreme	S	S	S	S	S	S
	Tilt Steering Wheel	S	S	S	S	S	S
	Windshield, Taylormade, Full Height Wrap Around, Walk-through Windshield	NA	NA	NA	NA	NA	NA
				- 1 - 1 - 1 - 1			
	Changing Room with Privacy Curtain and Frame	S	S	S	0	0	0
	Cooler/Ottoman - Fiberglass	0	0	0	0	0	0
	Cup Holders - Movable (2)	0	0	0	0	0	0
	Fiberglass Seat Bases	NA	NA	NA	NA	NA	S
	Fishing Seats - 26" Mid Back Deluxe - Stern	NA	NA	NA	0	NA	NA
<u> </u>	Fishing Seats - 26" Mid Back Deluxe - Stern & Bow	NA	NA	NA	0	NA	NA
篮	Fishing Seats - Stern	NA	NA	NA	S	NA	NA
FURNITURE AND INTERIOR	Fishing Seats - Stern & Bow	NA	NA	NA	S	NA	NA
9	Floor Covering - Luxury Polyvinyl or SeaGrass	S	S	0	0	0	0
¥	Floor Covering - Polyvinyl	NA	NA	S	S	S	S
喾	Furniture Vinyl - 30 oz., Marine Grade, Hi-Loft Soft, Durable, Expanded Back Vinyl Feat. PermaGuard Stain Protection	S	S	S	S	S	S
	Drink holders with LED lighting	0	NA	NA	NA	NA	0
É	Port side Bow Group (only on 250 Models only - Privacy / Changing Room NA w/this option)	NA	NA	0	NA	NA	NA
교	Rotocast, Vented Seat Bases	S	S	NA	NA	NA	NA
	Stern Starboard Entertainment Center with Sink and Potable Water Tank (CS Only)	NA	NA	NA	NA	NA	NA
	Table	S	S	S	0	0	NA
	FRP Table - Gelcoat Accent Color Matched	NA	NA	NA	NA	NA	0
	SLE Mid-ship bar stools. (4) on 250 Models, (3) on 230 Models	NA	NA	0	NA	NA	NA
	USCG Compliant Stainless-Steel Hand Holds	NA	NA	NA	NA	NA	S

# SPECIFICATIONS

OPTIONS

	JAVANNAH /	GUNTINEIVIAL /	GUNTINENTAL IVA	GANIDDEAN	CLASSIU /
Dual Battery Switch and Battery Boxes with Tie Downs	S	S	S	S	0
Dual Battery Switch and Battery Boxes with Tie Downs and Charger	S	S	S	S	0
Outboard Pre-Rig (Choose: Evinrude, Honda, Mercury, Suzuki or Yamaha)	S	S	S	S	S
Rigging of Outboard Motor	0	0	0	0	0
Saltwater Deluxe Package - (4) Transom Zinc Anodes, Battery Cutoff Switch, Salt Shield Protection and Saltwater Series Emblem	0	0	0	0	0
Trolling Motor Outlet-Bow Mounted	NA	NA	NA	NA	NA
Upper Sun Deck with Slide, water fall system and ladder (250L must have CP3)	NA	NA	NA	NA	NA
Individual Seat Covers	0	0	0	0	0

OPTIONS

	CALIBER	CREST III	CREST II	CREST I FISH	CRESTI	CALYPSO
Dual Battery Switch and Battery Boxes with Tie Downs	0	0	0	0	0	0
Dual Battery Switch and Battery Boxes with Tie Downs and Charger	0	0	0	0	0	0
Outboard Pre-Rig (Choose: Evinrude, Honda, Mercury, Suzuki or Yamaha)	S	S	S	S	S	S
Rigging of Outboard Motor	0	0	0	0	0	0
Saltwater Deluxe Package - (4) Transom Zinc Anodes, Battery Cutoff Switch, Salt Shield Protection and Saltwater Series Emblem	0	0	0	0	0	0
Trolling Motor Outlet-Bow Mounted	NA	NA	NA	S	NA	NA
Upper Sun Deck with Slide, water fall system and ladder (250L must have CP3)	NA	NA	NA	NA	NA	NA
Individual Seat Covers	0	0	0	0	0	0


2018 COLLECTION

# FLOORING


# Only the Best Under Your Feet

No matter which flooring option you choose, you can be sure it meets Crest's unyielding standards for quality, style and longevity.

 Consult your Crest dealer for flooring options available for each model.



TAN POLYVINYL



**GRAY SEAGRASS** 





**LIGHT GRAY POLYVINYL** 





**CABIN LIFE DELUXE POLYVINYL** 



TAN SEAGRASS



**DELUXE POLYVINYL** 

# HELM AND SEATING OPTIONS

HELM STAND & STEERING WHEEL

Available in Tan or Gray for all listed below:

Helm Helm Seats / Upgrades



**CREST** 1

CUSTOM CREST I HELM STAND & TILT STEERING WHEEL



CRÉST / FISH

CUSTOM CREST I FISH HELM STAND & TILT STEERING WHEEL



**CREST II** 

CUSTOM CREST II HELM STAND & TILT STEERING WHEEL



CALYPSO

CUSTOM CALYPSO HELM STAND & TILT STEERING WHEEL



CREST III

CUSTOM CREST III HELM STAND & TILT STEERING WHEEL

STANDARD HELM CHAIR



STANDARD CREST I 23" HELM CHAIR



STANDARD CREST I FISH 23" HELM CHAIR



STANDARD CREST II RECLINING 26" HELM CHAIR



STANDARD CALYPSO 23" HELM CHAIR WITH FLIP-UP BOLSTER



STANDARD CREST III 29" RECLINING HELM CHAIR

UPGRADED Helm Chair



UPGRADED CREST I 26" RECLINING HELM CHAIR



UPGRADED CREST I FISH 26" RECLINING HELM CHAIR



UPGRADED CREST II 29" RECLINING HELM CHAIR

NO NO
UPGRADE UPGRADE
AVAILABLE AVAILABLE

#### CALIBER CLASSIC CARIBBEAN CONTINENTAL CONTINENTAL NX SAVANNAH



CUSTOM CALIBER HELM STAND & TILT STEERING WHEEL



CUSTOM CLASSIC HELM STAND & TILT STEERING WHEEL



CUSTOM CARIBBEAN HELM STAND & TILT STEERING WHEEL



CUSTOM CONTINENTAL HELM STAND & TILT STEERING WHEEL



CUSTOM CONTINENTAL NX HELM STAND & STEERING WHEEL



CUSTOM SAVANNAH HELM STAND & STEERING WHEEL



STANDARD CALIBER 29" RECLINING HELM CHAIR



STANDARD CLASSIC 29" HELM CHAIR WITH FLIP-UP **BOLSTER** 



STANDARD CARIBBEAN 29" HELM CHAIR WITH FLIP-UP BOLSTER



STANDARD CONTINENTAL 29" HELM CHAIR WITH FLIP-UP **BOLSTER** 



STANDARD CONTINENTAL NX 29" HELM CHAIR WITH FLIP-UP **BOLSTER** 



STANDARD SAVANNAH 29" HELM CHAIR WITH FLIP-UP BOLSTER

NO **UPGRADE AVAILABLE** 



UPGRADED CLASSIC 29" KING WIDE HELM CHAIR



UPGRADED CARIBBEAN 29" KING WIDE HELM CHAIR

NO **UPGRADE AVAILABLE** 

NO **UPGRADE AVAILABLE** 



UPGRADED SAVANNAH 29" KING WIDE HELM CHAIR

# AUDIO AND GPS OPTIONS



# **CALIBER** STANDARD CALIBER AUDIO & SPEAKERS





STANDARD CLASSIC

**AUDIO & SPEAKERS** 

**CLASSIC** 

**AUDIO & SPEAKERS** 



**CARIBBEAN** 

STANDARD CARIBBEAN **AUDIO & SPEAKERS** 



STANDARD CONTINENTAL **AUDIO & SPEAKERS** 

**CONTINENTAL** 



**CONTINENTAL NX** 

STANDARD CONTINENTAL NX **AUDIO & SPEAKERS** 



**SAVANNAH** 

STANDARD SAVANNAH **AUDIO & SPEAKERS** 







UPGRADED CARIBBEAN **AUDIO & SPEAKERS** 



UPGRADED CONTINENTAL **AUDIO & SPEAKERS** 



UPGRADED CONTINENTAL NX **AUDIO & SPEAKERS** 



**UPGRADED SAVANNAH AUDIO & SPEAKERS** 



STANDARD CALIBER GPS No Upgrade Available



STANDARD CLASSIC GPS No Upgrade Available



STANDARD CARIBBEAN GPS No Upgrade Available



STANDARD CONTINENTAL GPS No Upgrade Available



STANDARD CONTINENTAL NX GPS No Upgrade Available



STANDARD SAVANNAH GPS No Upgrade Available

# WHY IS CREST BEST?



#### **FOUR CHAMBERS**

Our tubes have four sealed chambers to ensure maximum protection, flotation and safety.

#### THICKEST AND LONGEST NOSE CONES

Our nose cones have the thickest gauge aluminum in the industry – 20% thicker than the competition's. They're also longer than most to enhance handling.





#### **DOUBLE SPLASH GUARDS**

Two splash guards on our nose cones improve ride quality, virtually eliminating water spray.

(Not available on Crest I and Crest II)

#### THICKEST CROSS MEMBERS

The cross members on our chassis are 50% thicker than most, delivering best-in-class ride quality.

## SUPERIOR DECK AND FLOOR COVERING

We use 3/4" 7-ply, marine-grade decking with a lifetime warranty. Most of our boats have either polyvinyl or woven vinyl floor coverings that resist mold and mildew.

#### **INTEGRATED FUEL TANKS**

We engineer and integrate our fuel tanks into the transom or into the tube, allowing for more deck space and improved ride quality.



#### **THICKEST END CAPS**

Our end caps, which are 25% thicker than the competition's, are designed to take a beating.



#### 90° FENCE RAILS AND THICKEST FENCE PANELS

We use thick 1 1/4" textured, extruded aluminum. All rail corners and gates are mitered at 90°, virtually eliminating pinch points.



#### **FULL LENGTH PIANO HINGES**

Crest adds strength to its fence gates by using a single, full-length, piano style hinge on every gate. We also install gate locks, gate stops, and child-proof safety stops.

## CREST DESIGNED AND BUILT FIBERGLASS HELM STANDS

Unlike thin blow-molded plastic, our helms are constructed out of fiberglass. We don't skimp on quality.





## Saltwater Can Be Tough On Boats. CREST IS TOUGH ON SALT.

#### SGM 1003 "SALT SHIELD" PROTECTION



#### **COVERAGE**

**SGM1003 Hybrid passivization for Marine Aluminum.** This impenetrable shield provides hydroand oleophobic surface properties with high wear resistance. The "Salt Shield" Protection is applied at Crest to predetermined componentry on your boat. This one-of-a-kind technology "Salt Shield" protects aluminum from harsh marine elements, environmental wear, plus corrosion, chemical, erosion and fouling protection. In addition to the "Salt Shield" Protection, the Crest Saltwater Package includes: transom mounted zinc anodes, battery cutoff, and emblem. See your Crest dealer for complete details.

- Docking and Navigation Lights
- Stainless Steel Boarding Ladder
- Gas Cap and Vent
- Stainless Steel Mesh
- Bimini Hardware
- Corner Castings
- Grab Handles
- Horn Grill
- Cleats

FOR ADDED
PROTECTION, CREST
PONTOONS FEATURE:
POWDER-COATED RAILS,
DEUTSCH CONNECTORS,
STAINLESS STEEL FASTENERS,
AND A SOLID EXTRUDED
5/8" KEEL

#### OUR WARRANTY

Our confidence in materials, our methods and our suppliers allows us to offer a solid warranty on your Crest pontoon. The Crest Marine warranty provides peace of mind and value by offering warranties for structure and components. This is an added benefit to a Crest Marine pontoon's resale value and the respect that a Crest brings to the market.

- 5-year Bow to Stern Warranty
- Limited Lifetime Structural Warranty
  - Limited Lifetime Hull Warranty

Visit crestpontoonboats.com or visit your local Crest Marine dealer for additional information.

Visit us on facebook.com/CrestPontoonBoats for additional images and details.



THE FASTEST GROWING PONTOON BRAND IN THE WORLD.

CREST MARINE LLC | 2710 SOUTH M-52 | PO BOX 190 | OWOSSO, MICHIGAN 48867 | 989.725.5188

WWW.CRESTPONTOONBOATS.COM



